

Workbook. **2024-2025**

GENERAL INFORMATION

Our production started off and continues to be of an artisanal nature. Our lamps are not produced in large series, from moulds or sophisticated plants but they are hand-crafted by our artisans. Slight flaws are thus not to be considered defects, but rather the typical characteristics of manual work.

Catellani & Smith declares under its own responsibility that its products meet the essential requirements of EC directives and comply with EN 60598 for luminaires and related components.

Catellani & Smith lamps are built with a voltage of 230V. The pricelist specifies which luminaires are compatible with a voltage of 110V (with standard EC components and not with UL certified components) and which ones can be compatible upon request, by making some styling and technical modifications (price estimate to be provided).

Production is tested 100%: each product undergoes a thorough quality control that guarantees it is intact and fully functional. The guarantee covers the item for 2 years from the date of purchase, including the right to a replacement or to the repair of the product or parts thereof affected by manufacturing defects detected at the time of purchase or that arise over the next two years. The guarantee does not cover any damage to luminaires caused by connection to incompatible dimmers or control and dimming systems. Compatibility of our products with dimmers or home automation systems must be checked prior to purchase and it is the responsibility of the customer or person acting for him/her.

The guarantee does not include any refunds for the intervention of qualified staff (electrician, etc.) or costs for the installation/disassembly or costs related to equipment (such as scaffolding access platforms, scaffolding, etc.) required to access the luminaires and perform maintenance and control operations on them. It is advisable always to test the luminaires on the ground before final installation if they are to be fitted under special circumstances or connected to control and dimming systems.

In compliance with the regulations in force, the manufacturer reserves the right to make any styling or technical changes without prior notice.

Such changes also include the type and wattage of light sources and electronic parts. These changes are due to market availability issues since it is continuously growing and evolving, and it tends to eliminate certain products in favour of others, discontinuing their production without notice (which is increasingly often the case with LED bulbs).

According to regulation 2017/1369, starting from 01/03/2022 the new energy efficiency classification comes into force, which also concerns light sources. The rating scale goes from A (maximum efficiency) to G (minimum efficiency), replacing the previous scale from A +++ to D, as required by Directive 2010/30 / EU currently in force. Based on warehouse supplies, we will update the indication of the energy class in our documentation.

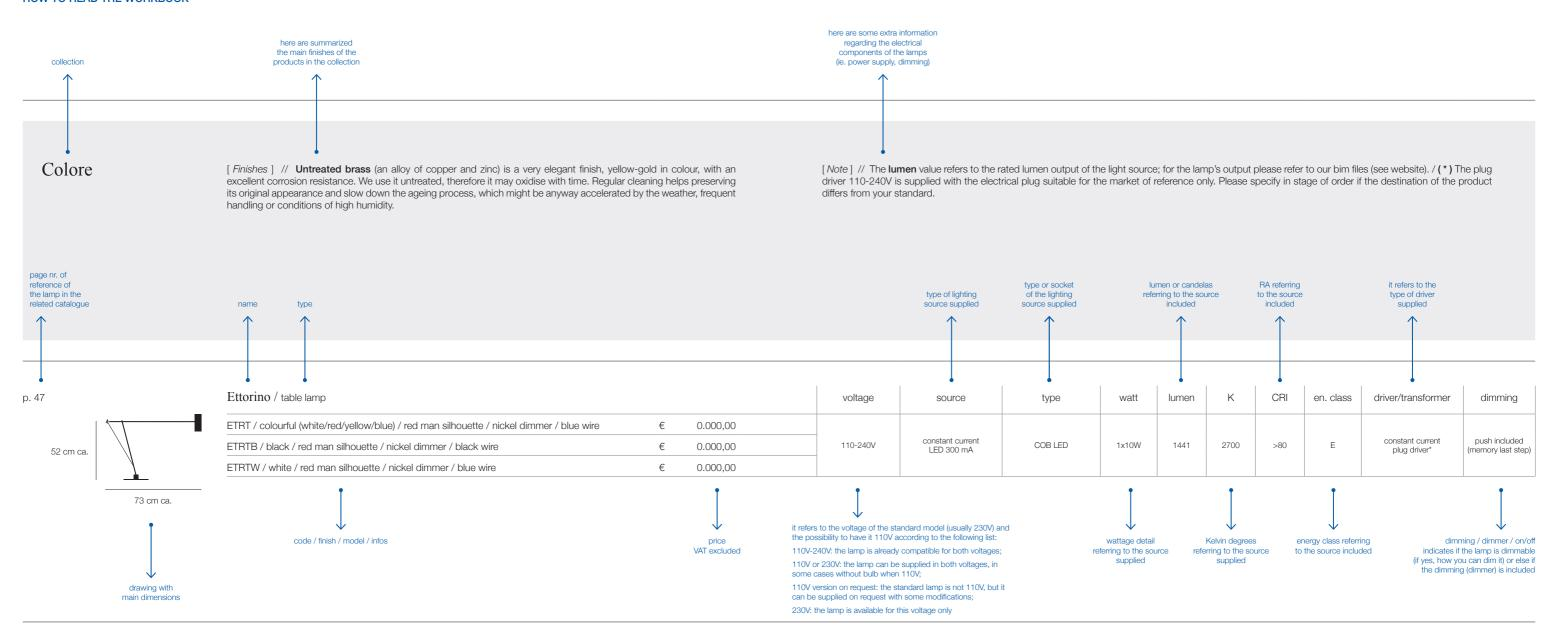
In our website we will also provide the link to access all information concerning the light sources supplied: some datas (such as lumen or wattage) might vary from what mentioned in the workbook, as they are measured on the pure sources, not on our appliances.

The Catellani & Smith Workbook is designed to help and protect the customer in his/her choice of products. We therefore recommend that you read each section thoroughly, given the complexity of the electronic parts, and that you check the compatibility between the various components (such as dimmers, light sources, etc.) and contact qualified staff for the choice and installation of products.

Whilst every care has been taken in preparing this catalogue, the given information may have changed after publication, without prior notice from our side. The design and specification of products are subject to change, in the interest of improvement.

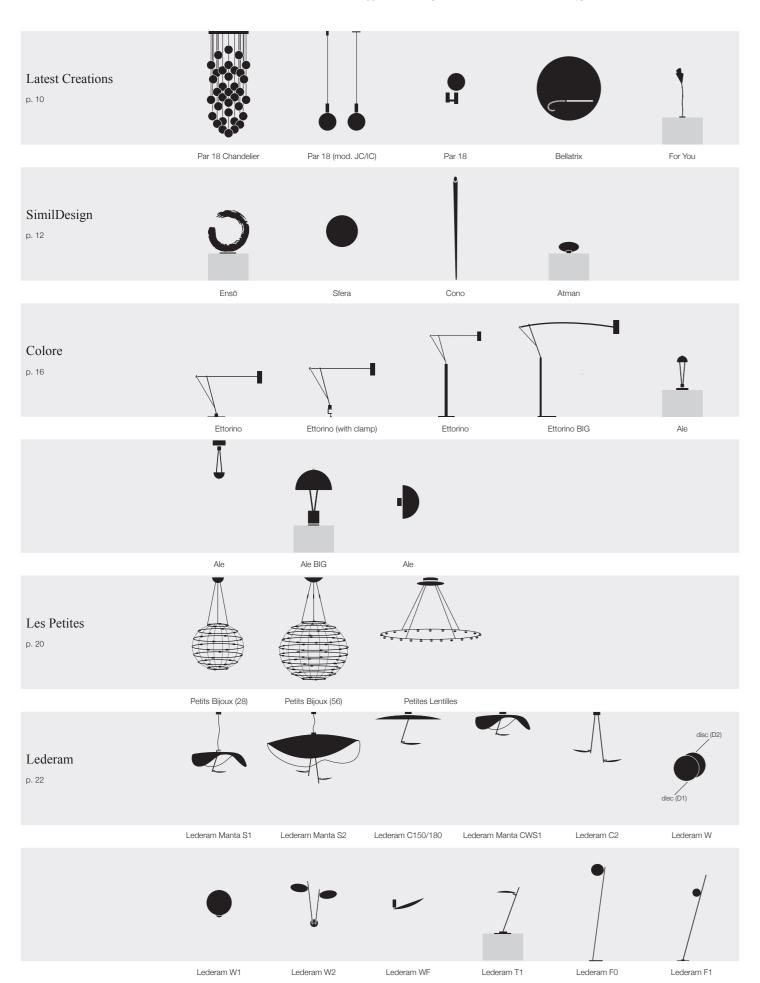
Catellani & Smith cannot accept any responsibility for the consequences of the use of the given information.

HOW TO READ THE WORKBOOK

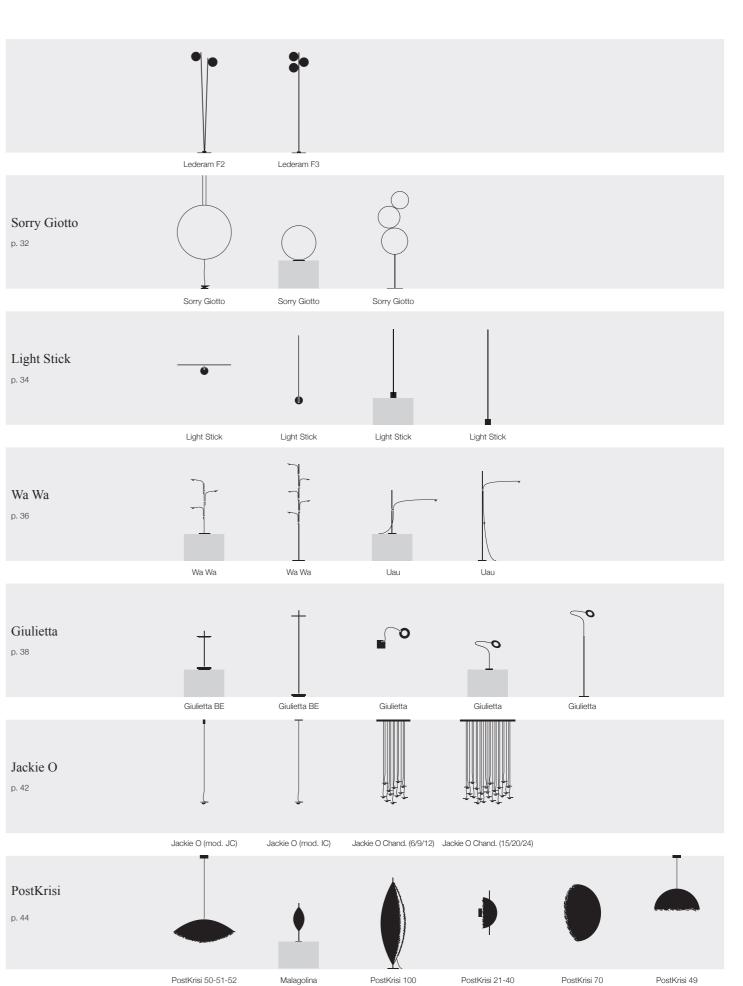





Latest creations / SimilDesign / Colore / Les Petites / Lederam / Sorry Giotto / Light Stick / Wa Wa / Giulietta / Jackie O / PostKrisi / Fil de Fer / Lucenera / Stchu-Moon/Macchina della Luce/Luci d'Oro/Turciù/CicloItalia/Oggetti SenzaTempo/Other Smiths/Medousê/More/Sypha/Fil de Fer (outdoor)/Limited edition







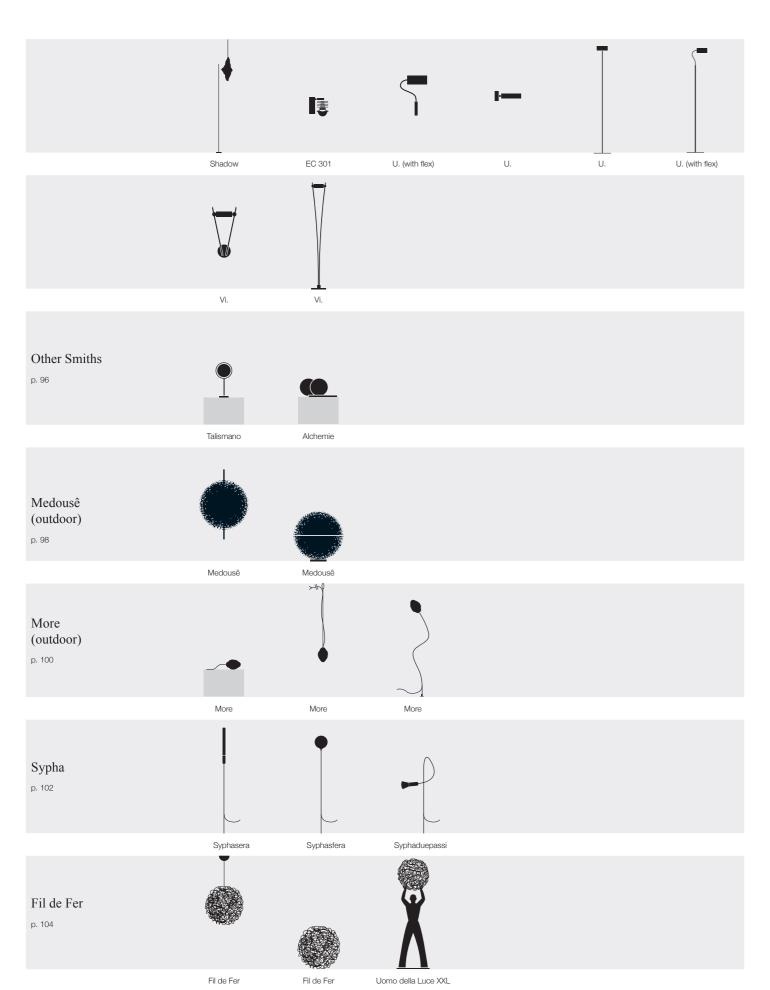

















Technical information

Lederam: colour combinations and details	p. 109	Outdoor accessories	p. 120
Mains voltage LED	p. 112	Medousê installation suggestions	p. 121
Chandelier	p. 114	Installation suggestions for Sypha/More	p. 122
Macchina della Luce LED boards	p. 116	PSU (Power Supply Unit) Kits for 24Vdc JC/IC pendants	p. 124
Stchu-Moon LED boards	p. 117	Drivers @24Vdc	p. 125
Outdoor: Gel box system	p. 118	Instructions for the connection of multiple recessed lamps	p. 126
Outdoor: Quick connectors system	p. 119	Dimming wiring diagrams	p. 127
Outdoor: Fil de Fer	p. 119		



Latest creations

[Finishes] // Satin Steel - the standard modular metal bases are composed of a satin steel plate mounted on a white lacquered metal frame and fixed to it by nickel square-head screws. On request we can supply the plate white matt lacquered as the frame or in different RAL colours / Untreated brass (an alloy of copper and zinc) is a very elegant finish, yellow-gold in colour, with an excellent corrosion resistance. We use it untreated, therefore it may oxidise with time. Regular cleaning helps preserving its original appearance and slow down the ageing process, which might be anyway accelerated by the weather, frequent handling or conditions of high humidity.

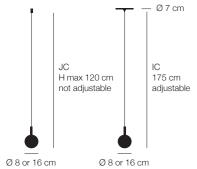
[Note] // The lumen value refers to the rated lumen output of the light source; for the lamp's output please refer to our bim files (see website). / (*) Our LEDs can be dimmed by using compatible dimmers tested specifically to dim very low loads. We suggest checking the minimum load of the dimmer before installation.

p. 15



Par 18 Chandelier / pendant lamp	voltage	source	type	watt	lumen	K	CRI	en. class	driver/transformer	dimming
satin steel base Ø 78 cm / nickel jack / black wires										
CP18358C / transparent irregular/golf glass Ø 8 cm	110V or 230V	constant voltage	I ED booms	35x1,7W	6000	2700	04	_	constant voltage driver	Triac*
CP183516C / transparent irregular/golf glass Ø 16 cm	- 110V OF 230V	24V LED		59,5W	6020	2700	91	F	constant voltage driver	mac
CP1835168C / transparent irregular/golf glass 25x Ø 16 cm -10x Ø 8 cm										

base Ø 78 cm / shades Ø 8 or 16 cm / H max 300 cm not adjustable



Par 18 / mod. JC or IC / pendant/recessed lamp for plasterboard ceiling	voltage	source	type	watt	lumen	K	CRI	en. class	driver/transformer	dimming
P188JC / transp. irregular/golf glass Ø 8 cm / nickel jack / black wire										
P1816JC / transp. irregular/golf glass Ø 16 cm / nickel jack / black wire		constant voltage	LED board	1x1.7W	172	2700	04	_	not included	
P188IC / transp. irregular/golf glass Ø 8 cm / nickel plate with cable locker / black wire	_	24V LED	LED board	1X1,7VV	172	2700	91	F	available on request	=
P1816IC / transp. irregular/golf glass Ø 16 cm / nickel plate with cable locker / black wire										

installation hole mod. JC Ø 1,25 cm installation hole mod. IC Ø 5,5 cm max plasterboard thickness 1,25 cm

p. 19



Par 18 / wall lamp	voltage	source	type	watt	lumen	K	CRI	en. class	driver/transformer	dimming
P18W / transp. irregular/golf glass Ø 16 cm / white base / brass joint	230V (110V available	constant current	COB LED	1x9W	1296	2700	>80	_	constant current driver	Triac*
P18B / transp. irregular/golf glass Ø 16 cm / black base / brass joint	not dimmable)	LED 270 mA	COBILED	1x9vv	1290	2700	>00		Constant current univer	mac





Bellatrix / wall lamp	voltage	source	type	watt	lumen	K	CRI	en. class	driver/transformer	dimming
BTXA12G / Ø 120 cm gold (blue exterior / white base) - irregular finish mod. A / brass flex	230V (110V available DALI	constant current	LED board	9x1W	1341	2700	85	D	a a a de a de a a a a a a a a a a a a a	Triac*
BTXB12G / Ø 120 cm gold (blue exterior / white base) - irregular finish mod. B / brass flex	dimmable)	LED 350 mA	LED board	9W	1341	2700	85		Constant current driver	mac

base Ø 16x6 cm

p. 23



For You / USB table lamp	voltage	source	type	watt	lumen	K	CRI	en. class	driver/transformer	dimming
FY / white rice paper shade / brass base / blue stem and cable	110-240V	constant current LED 350 mA	amber LED board	1x1W	93,5	1878	58	-	USB plug driver 5V@1,2A (EU or UK plug only)	push included

SimilDesign

[Finishes] // Hand painting is chosen for its deliberate textured effect and uniqueness of result. Any irregularities or unevenness in the coating cannot be considered defect, but rather a hallmark of the artisanal crafting process. / Nickel coating (metal plating process) is chosen by the designer for its elegant and warm finish. To prevent any natural oxidation process, it requires regular cleaning. In alternative to nickel coating, customized finishes (i.e. chrome plating) can be provided upon request. / Untreated brass (an alloy of copper and zinc) is a very elegant finish, yellow-gold in colour, with an excellent corrosion resistance. We use it untreated, therefore it may oxidise with time. Regular cleaning helps preserving its original appearance and slow down the ageing process, which might be anyway accelerated by the weather, frequent handling or conditions of high humidity.

[Note] // The lumen value refers to the rated lumen output of the light source; for the lamp's output please refer to our bim files (see website). / (*) The plug driver 110-240V is supplied with the electrical plug suitable for the market of reference only. Please specify in stage of order if the destination of the product differs from your standard. / (**) 230V version available with not interchangeable EU plug only - memory 100%.

n 27



Ensō / table lamp	voltage	source	type	watt	lumen	К	CRI	en. class	driver/transformer	dimming
ENSO / blue / brass base / black dimmer and wire	110-240V	constant voltage 24V LED	LED board	11x1,6W 17,6W	1749	2700	>90	F	plug driver*	push included (memory last step)



3

p. 34

Ø 20 cm ca.

Sfera / wall lamp	voltage	source	type	watt	lumen	K	CRI	en. class	driver/transformer	dimming
SFWNC / nickel mirrored	230V (110V available DALI dimmable)	constant current LED 450 mA	COB LED	1x15W	2187	2700	80	D	constant current driver	Triac

p. 39



Cono / wall lamp with floor connection	voltage	source	type	watt	lumen	K	CRI	en. class	driver/transformer	dimming
CNW / blue/internal irregular with gold coloured leaf / black wire	110.040\/	constant current LED 450 mA	COB LED	15W	2187	2700	80	D	constant current	push included (upwards)
	110-240V	low voltage LED 12Vdc	G4 bulb	0,8W	67	2700	80	F	plug driver*	on/off (downwards)



Atman / table lamp	voltage	source	type	watt	lumen	K	CRI	en. class	driver/transformer	dimming
AT / oval crystal glass / nickel base / blue wire / black dimmer	110-240V**	constant current LED 350 mA	LED board	1x1W	149	2700	85	D	constant current plug driver*/**	push included (memory last step)

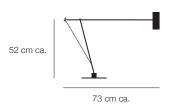


Colore

[Finishes] // Untreated brass (an alloy of copper and zinc) is a very elegant finish, yellow-gold in colour, with an excellent corrosion resistance. We use it untreated, therefore it may oxidise with time. Regular cleaning helps preserving its original appearance and slow down the ageing process, which might be anyway accelerated by the weather, frequent handling or conditions of high humidity.

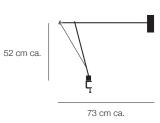
[Note] // The lumen value refers to the rated lumen output of the light source; for the lamp's output please refer to our bim files (see website). / (*) The plug driver 110-240V is supplied with the electrical plug suitable for the market of reference only. Please specify in stage of order if the destination of the product differs from your standard.

p. 47



Ettorino / table lamp	voltage	source	type	watt	lumen	К	CRI	en. class	driver/transformer	dimming	
ETRT / colourful (white/red/yellow/blue) / red man silhouette / nickel dimmer / blue wire											
ETRTB / black / red man silhouette / nickel dimmer / black wire	110-240V	constant current LED 300 mA	COB LED	1x10W	1441	2700	>80	E	constant current plug driver*	push included (memory last step)	
ETRTW / white / red man silhouette / nickel dimmer / blue wire											

p. 48



Ettorino / table lamp with clamp	voltage	source	type	watt	lumen	K	CRI	en. class	driver/transformer	dimming
ETRC / colourful (white/red/yellow/blue) / red man silhouette / nickel dimmer / blue wire										
ETRCB / black / red man silhouette / nickel dimmer / black wire	110-240V	constant current LED 300 mA	COB LED	1x10W	1441	2700	>80	E	constant current plug driver*	push included (memory last step)
ETRCW / white / red man silhouette / nickel dimmer / blue wire										



Ettorino / standing lamp	voltage	source	type	watt	lumen	K	CRI	en. class	driver/transformer	dimming
ETRF / colourful (white/red/yellow/blue) / red man silhouette / blue wire										
ETRFB / black / red man silhouette / black wire	110-240V	constant current LED 300 mA	COB LED	1x10W	1441	2700	>80	E	constant current plug driver*	push included (memory last step)
ETRFW / white / red man silhouette / blue wire										



205 cm ca.

Ettorino BIG / standing lamp	voltage	source	type	watt	lumen	K	CRI	en. class	driver/transformer	dimming
ETRBIG / colourful (white/red/yellow/blue) / red man silhouette / black wire		constant current LED 350 mA	LED board	1x1W	149	2700	85	D		on/off (upwards)
ETRBIGB / black / red man silhouette / black wire	110-240V								constant current plug driver*	
ETRBIGW / white / red man silhouette / black wire		constant current LED 450 mA	COB LED	1x15W	2187	2700	>80	D		push included (downwards)

p. 57



Ale / battery table lamp	battery	source	type	watt	lumen	K	CRI	en. class	battery charger	dimming
ALEBT / colourful (white/red/yellow/blue) / black fly										
ALEBTFL / fluo (orange/blue/yellow/magenta) / black fly	Li-iON 3,7V	constant current	LED board	1x1.5W	219	2700	- 00	D	input 110/240V output	on/off
ALEBTB / black / white fly	4100 mA/h	LED 500 mA	LED board	1X1,5VV	219	2700	>80	D	5V@1,2 A (EU or UK plug only)	switch
ALEBTW / white / black fly										

p. 59



Ale / ceiling lamp	voltage	source	type	watt	lumen	K	CRI	en. class	driver/transformer	dimming
ALEC / colourful (white/red/yellow/blue)										
ALECFL / fluo (orange/blue/yellow/magenta)	230V (110V available DALI	constant current	COB LED	1x9W	1296	2700	>80	_	constant current driver	Triac
ALECB / black	dimmable)	LED 270 mA	COBLED	12344	1230	2700	200		Constant Current unver	IIIac
ALECW / white										



Ale BIG / table lamp	voltage	source	type	watt	lumen	K	CRI	en. class	driver/transformer	dimming
ALEBIG / colourful (white/red/yellow/blue) / black fly and wire										
ALEBIGFL / fluo (orange/yellow/magenta) / black fly and wire	110-240V	constant current	COB LED	1x15W	2197	2700	>80	D	constant current	push included
ALEBIGB / black / white fly / black wire	110-240V	LED @450 mA	COB LED	IXIOVV	2107	2700	>60		plug driver*	pusirinciaded
ALEBIGW / white / black fly and wire										





Ale / wall lamp	voltage	source	type	watt	lumen	K	CRI	en. class	driver/transformer	dimming
ALEW / colourful (white base / blue shade) / black fly										
ALEWFL / fluo (white base / magenta shade) / black fly	230V (110V available DALI	constant current	LED board	13W	2019	2700	90	_	constant current driver	Triac
ALEWB / black (white base / black shade) / white fly	dimmable)	LED 500 mA	LED board	1300	2019	2700	90	F	Constant current unver	mac
ALEWW / white (white base and shade) / black fly										

Les Petites

[Finishes] // Untreated brass (an alloy of copper and zinc) is a very elegant finish, yellow-gold in colour, with an excellent corrosion resistance. We use it untreated, therefore it may oxidise with time. Regular cleaning helps preserving its original appearance and slow down the ageing process, which might be anyway accelerated by the weather, frequent handling or conditions of high humidity.

[Note] // The lumen value refers to the rated lumen output of the light source; for the lamp's output please refer to our bim files (see website). / (**) The remote control provided allows to switch on and dim independently the LED strip on the base and the LEDs on the oval. The system (we use Casambi) can be programmed and controlled also via app. / (***) Our LEDs can be dimmed by using compatible dimmers tested specifically to dim very low loads. We suggest checking the minimum load of the dimmer before installation.

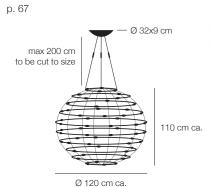
p. 67



Petits Bijoux / pendant lamp	voltage	source	type	watt	lumen	К	CRI	en. class	driver/transformer	dimming
PB28 / untreated brass rings / white base / transparent covers with brass clips	110V* or 240V	constant voltage 24V LED	LED board	28x1,1W 30,8W	1764	2700	90	G	constant voltage driver	Triac***

*110V version available with white base Ø 21x10,5 cm

weight 6 kg

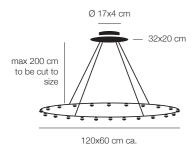


Petits Bijoux / pendant lamp	voltage	source	type	watt	lumen	К	CRI	en. class	driver/transformer	dimming	
PB56 / untreated brass rings / white base / transparent covers with brass clips	110V or 240V	constant voltage 24V LED	LED board	56x1,1W 61,6W	3528	2700	90	G	constant voltage driver	Triac***	

weight 13 kg



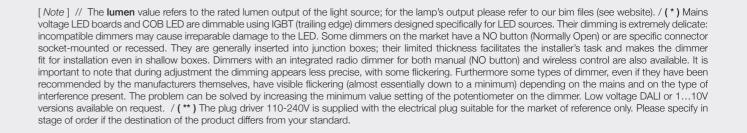


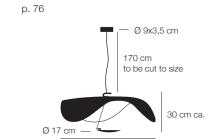


Petites Lentilles / pendant lamp	voltage	source	type	watt	lumen	К	CRI	en. class	driver/transformer	dimming
PL22 / untreated brass oval / white base / transparent lens with brass holder	110V or 240V	constant voltage	low voltage LED strip (directed upwards)	1x4W	150	3000	80		annotant valtaga diriyar	wireless indipendent
	110V Or 240V	24V LED	LED board	22x1,1W 24,2W	1386	2700	90	G	constant voltage driver	(remote control included)**

weight 3,6 kg

Lederam

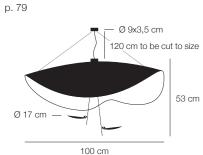




60 cm ca.

Lederam Manta S1 / pendant lamp	voltage	source	type	watt	lumen	K	CRI	en. class	driver/transformer	dimming
LS13 / shade black/gold / black rod / gold disc / black base										
LS14 / shade black/copper / black rod / copper disc / black base								_		
LS15 / shade white/white / gold rod / white disc / white base	230V	mains voltage LED	LED board	1x15W	1550	2700	80	F		Triac/IGBT*
LS16 / shade white/gold / satin rod / white disc / white base	(110V)	(mains voltage LED)	(LED board)	(1x14W)	(1540)	(2700)	(80)	(A+)	-	(Triac/IGBT*)
LS18 / shade white/white / satin rod / white disc / white base	(,	(mail o rollage 222)	(CED Doc.d)	()	(1010)	(2.00)	(00)	(/		(11140)1421
LS110 / shade white/white / white rod / white disc / white base										

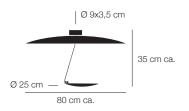
weight 2 kg



I	ederam Manta S2 / pendant lamp	voltage	source	type	watt	lumen	K	CRI	en. class	driver/transformer	dimming	
L	S23 / shade black/gold / black rods / gold discs / black bases											
size L	S24 / shade black/copper / black rods / copper discs / black bases	230V	mains voltage LED	LED board	2x15W 30W	3100	2700	80	F		Triac/IGBT*	
L	S25 / shade white/white / gold rods / white discs / white bases									-		l
cm L	S26 / shade white/gold / satin rods / white discs / white bases	(110V)	(mains voltage LED)	(LED board)	(2x14W 28W)	(3080)	(2700)	(80)	(A+)		(Triac/IGBT*)	l
L	S28 / shade white/white / satin rods / white discs / white bases											l

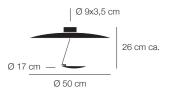
weight 5,5 kg





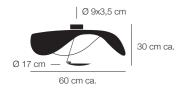
Lederam C180 / ceiling lamp	voltage	source	type	watt	lumen	К	CRI	en. class	driver/transformer	dimming
LC1803 / shade black/gold / black rod / gold disc / black base										
LC1804 / shade black/copper / black rod / copper disc / black base								_		
LC1805 / shade white/white / gold rod / white disc / white base	230V	mains voltage LED	LED board	1x25W	2875	2700	90	E		Triac/IGBT*
LC1806 / shade white/gold / satin rod / white disc / white base	(110V)	(mains voltage LED)	LED board	(1x28W)	(2580)	(2700)	(80)	(A+)	-	(Triac/IGBT*)
LC1808 / shade white/white / satin rod / white disc / white base	(1101)	(manus romago 222)		(,	(2000)	(2.00)	(55)	(,		(
LC18010 / shade white/white / white rod / white disc / white base										

p. 83



Lederam C150 / ceiling lamp	voltage	source	type	watt	lumen	К	CRI	en. class	driver/transformer	dimming
LC1503 / shade black/gold / black rod / gold disc / black base										
LC1504 / shade black/copper / black rod / copper disc / black base										
LC1505 / shade white/white / gold rod / white disc / white base	230V	mains voltage LED	LED board	1x15W	1550	2700	80	F		Triac/IGBT*
LC1506 / shade white/gold / satin rod / white disc / white base	(110V)	(mains voltage LED)	(LED module)	(1x14W)	(1540)	(2700)	(80)	(A+)	-	(Triac/IGBT*)
LC1508 / shade white/white / satin rod / white disc / white base	(1104)	(mails voitage EED)	(EES Module)	(121444)	(1040)	(2700)	(00)	(()		(mac/idB1)
LC15010 / shade white/white / white rod / white disc / white base	-									

p. 84



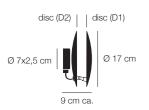
Lederam Manta CWS1 / ceiling or wall lamp	voltage	source	type	watt	lumen	K	CRI	en. class	driver/transformer	dimming
LCWS13 / shade black/gold / black rod / gold disc / black base										
LCWS14 / shade black/copper / black rod / copper disc / black base										
LCWS15 / shade white/white / gold rod / white disc / white base	230V	mains voltage LED	LED board	1x15W	1550	2700	80	F		Triac/IGBT*
LCWS16 / shade white/gold / satin rod / white disc / white base	(110V)	(mains voltage LED)	(LED board)	(1x14W)	(1540)	(2700)	(80)	(A+)	-	(Triac/IGBT*)
LCWS18 / shade white/white / satin rod / white disc / white base	(1100)	(Hairis Voltage LLD)	(LLD board)	(121444)	(1340)	(2700)	(60)	(AT)		(IIIac/IGBT)
LCWS110 / shade white/white / white rod / white disc / white base										

I Ø 7x2,5 cm 43 cm

— Ø 17 cm

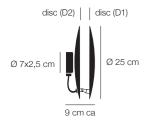
Lederam C2 / ceiling lamp	voltage	source	type	watt	lumen	К	CRI	en. class	driver/transformer	dimming
LC22 / black discs / satin rods / black base										
LC23 / gold discs / black rods / black base	230V	mains voltage LED	LED board	2x15W 30W	3100	2700	80	F		Triac/IGBT*
LC24 / copper discs / black rods / black base									-	
LC25 / white discs / gold rods / white base	(110V)	(mains voltage LED)	(LED board)	(2x14W 28W)	(3080)	(2700)	(80)	(A+)		(Triac/IGBT*)
LC26 / white discs / satin rods / white base										





Lederam W / wall lamp	voltage	source	type	watt	lumen	К	CRI	en. class	driver/transformer	dimming
LW171 / disc D1 black/copper - disc D2 copper/black / black base										
LW172 / disc D1 black/gold - disc D2 gold/black / black base								_		
LW173 / disc D1 gold/gold - disc D2 gold/white / white base	230V	mains voltage LED	LED board	1x15W	1550	2700	80	F	_	Triac/IGBT*
LW174 / disc D1 copper/copper - disc D2 copper/white / white base	(110V)	(mains voltage LED)	(LED board)	(1x14W)	(1540)	(2700)	(80)	(A+)		(Triac/IGBT*)
LW175 / disc D1 white/gold - disc D2 gold/white / white base		,	,	, ,	, , ,	, , ,	(==,			,
LW176 / disc D1 white/copper - disc D2 copper/white / white base										

p. 87



$Lederam\ W\ /\ wall\ lamp$	voltage	source	type	watt	lumen	К	CRI	en. class	driver/transformer	dimming
LW251 / disc D1 black/copper - disc D2 copper/black / black base										
LW252 / disc D1 black/gold - disc D2 gold/black / black base								_		
LW253 / disc D1 gold/gold - disc D2 gold/white / white base	230V	mains voltage LED	LED board	1x15W	1550	2700	80	F		Triac/IGBT*
LW254 / disc D1 copper/copper - disc D2 copper/white / white base	(110V)	(mains voltage LED)	(LED board)	(1x14W)	(1540)	(2700)	(80)	(A+)	-	(Triac/IGBT*)
LW255 / disc D1 white/gold - disc D2 gold/white / white base	(1111)	(manu ranaga 222)	(,	((10.10)	(2: 33)	(55)	(,		(,
LW256 / disc D1 white/copper - disc D2 copper/white / white base										

p. 88

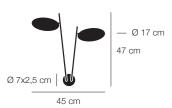


Lederam W1 / wall lamp	voltage	source	type	watt	lumen	K	CRI	en. class	driver/transformer	dimming
LW1171 / black disc / black base	230V	mains voltage LED	LED board	1x15W	1550	2700	80	_		Triac/IGBT*
LW1173 / gold/black disc / black base		mains voitage LED	LED board	IXIOVV	1550	2700	80	F	_	Inac/IGB1"
LW1174 / copper/black disc / black base	(110V)	(mains voltage LED)	(LED board)	(1x14W)	(1540)	(2700)	(80)	(A+)		(Triac/IGBT*)
LW1176 / white disc / white base		, , ,		, ,			, , ,	, ,		, ,



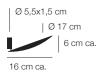
Lederam W1 / wall lamp	voltage	source	type	watt	lumen	К	CRI	en. class	driver/transformer	dimming
LW1251 / disc Ø 25 cm black / black base								_		
LW1253 / disc Ø 25 cm gold/black / black base	230V	mains voltage LED	LED board	1x15W	1550	2700	80	F		Triac/IGBT*
LW1254 / disc Ø 25 cm copper/black/ black base	(110V)	(mains voltage LED)	(LED board)	(1x14W)	(1540)	(2700)	(80)	(A+)	-	(Triac/IGBT*)
LW1256 / disc Ø 25 cm white / white base	(,	(, 500.0)	()	(1310)	(=: 00)	(30)	, <i>,</i>		(





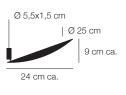
Lederam W2 / wall lamp	voltage	source	type	watt	lumen	К	CRI	en. class	driver/transformer	dimming
LW22 / black discs / satin rods / black base										
LW23 / gold discs / black rods / black base	230V	mains voltage LED	LED board	2x15W 30W	3100	2700	80	F		Triac/IGBT*
LW24 / copper discs / black rods / black base									-	
LW25 / white discs / gold rods / white base	(110V)	(mains voltage LED)	(LED board)	(2x14W 28W)	(3080)	(2700)	(80)	(A+)		(Triac/IGBT*)
LW26 / white discs / satin rods / white base										

p. 91



Lederam WF / wall lamp	voltage	source	type	watt	lumen	К	CRI	en. class	driver/transformer	dimming
LWF171 / black disc / black base								_		
LWF173 / gold/white disc / white base	230V	mains voltage LED	LED board	1x15W	1550	2700	80	F		Triac/IGBT*
LWF174 / copper/white disc / white base	(110V)	(mains voltage LED)	(LED board)	(1x14W)	(1540)	(2700)	(80)	(A+)	-	(Triac/IGBT*)
LWF176 / white disc / white base	(1.01)	(mane voltage 225)	(EED Docus)	(121.11)	(10.10)	(2.00)	(66)	V/		(11401431)

p. 91



Lederam WF / wall lamp	voltage	source	type	watt	lumen	K	CRI	en. class	driver/transformer	dimming	
LWF251 / black disc / black base								_			
LWF253 / gold/white disc / white base	230V	mains voltage LED	LED board	1x25W	2875	2700	90	E		Triac/IGBT*	
LWF254 / copper/white disc / white base	(110V)	(mains voltage LED)	(LED board)	(1x28W)	(2580)	(2700)	(80)	(A+)	-	(Triac/IGBT*)	
LWF256 / white disc / white base	(1101)	(mane remage 222)	(=== =====,	()	(====)	(=: ==)	(55)	()		(,	

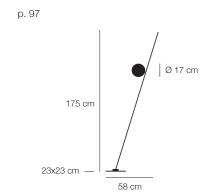


Lederam T1 / table lamp	voltage	source	type	watt	lumen	К	CRI	en. class	driver/transformer	dimming
LT12LVO / black disc / satin rod / black base/cable/dimmer										
LT13LVO / gold disc / black rod / black base/cable/dimmer										
LT14LVO / copper disc / black rod / black base/cable/dimmer	110-240V	constant current LED 300 mA	COB LED	1x10W	1441	2700	>80	E	plug driver**	push included (memory last step)
LT15LVO / white disc / gold rod / white base / black dimmer / blue cable										
LT16LVO / white disc / satin rod / white base / black dimmer / blue cable										

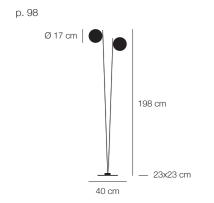


p. 94		
	Ø 25 cm	
		190 cm
		— 25x25 cn

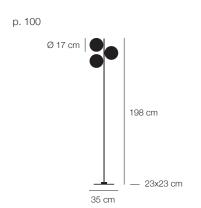
Lederam F0 / standing lamp	voltage	source	type	watt	lumen	К	CRI	en. class	driver/transformer	dimming
LF012LVO / brass disc / black rod / black base/cable/dimmer										
LF02LVO / black disc / satin rod / black base/cable/dimmer										
LF03LVO / gold disc / black rod / black base/cable/dimmer	110-240V	costant current LED 500 mA	COB LED	1x17W	2500	2700	>80	D	plug driver**	push included (memory last step)
LF04LVO / copper disc / black rod / black base/cable/dimmer										
LF06LVO / white disc / satin rod / white base / black cable/dimmer										



Lederam F1 / standing lamp	voltage	source	type	watt	lumen	К	CRI	en. class	driver/transformer	dimmer
LF12 / black disc / satin rod / black base/cable/dimmer										
LF13 / gold disc / black rod / black base/cable/dimmer	230V	mains voltage LED	LED board	1x15W	1550	2700	80	F		included (memory last step)
LF14 / copper disc / black rod / black base/cable/dimmer									=	
LF15 / white disc / gold rod / white base/cable/dimmer	(110V)	(mains voltage LED)	(LED board)	(1x14W)	(1540)	(2700)	(80)	(A+)		(included (memory last step)
LF16 / white disc / satin rod / white base/cable/dimmer										



Lederam F2 / standing lamp	voltage	source	type	watt	lumen	K	CRI	en. class	driver/transformer	dimmer
LF22 / black discs / satin rods / black base/cable/dimmer										
LF23 / gold discs / black rods / black base/cable/dimmer	230V	mains voltage LED	LED board	2x15W 30W	3100	2700	80	F		included (memory last step)
LF24 / copper discs / black rods / black base/cable/dimmer									-	
LF25 / white discs / gold rods / white base/cable/dimmer	(110V available with on/off)	(mains voltage LED)	(LED board)	(2x14W 28W)	(3080)	(2700)	(80)	(A+)		(included (memory last step)
LF26 / white discs / satin rods / white base/cable/dimmer	1									



Lederam F3 / standing lamp	voltage	source	type	watt	lumen	K	CRI	en. class	driver/transformer	dimmer
LF32 / black discs / satin rod / black base/cable/dimmer										
LF33 / gold discs / black rod / black base/cable/dimmer	230V	mains voltage LED	LED board	3x15W 45W	4650	2700	80	F		included (memory last step)
LF34 / copper discs / black rod / black base/cable/dimmer									-	
LF35 / white discs / gold rod / white base/cable/dimmer	(110V available with on/off)	(mains voltage LED)	(LED board)	(3x14W 42W)	(4620)	(2700)	(80)	(A+)		(included (memory last step)
LF36 / white discs / satin rod / white base/cable/dimmer	1,									

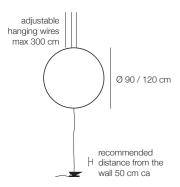


Sorry Giotto

[Finishes] // Hand painting is chosen for its deliberate textured effect and uniqueness of result. Any irregularities or unevenness in the coating cannot be considered defect, but rather a hallmark of the artisanal crafting process. / Rough iron (untreated metal) is chosen by the designer specifically because of its uniqueness and its natural ageing property. The appearance of any uneven rust patches does not constitute a defect, since it is a typical sign of the ageing process, which might be considerably accelerated in conditions of high humidity or direct exposure to outdoor weathering.

[Note] // The **lumen** value refers to the rated lumen output of the light source; for the lamp's output please refer to our bim files (see website). / (*) The plug driver 110-240V is supplied with the electrical plug suitable for the market of reference only. Please specify in stage of order if the destination of the product differs from your standard. / (**) 230V version available with not interchangeable EU plug only - memory 100%.

p. 105



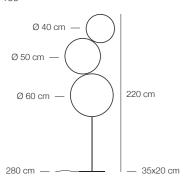
Sorry Giotto / pendant lamp with floor connection	voltage	source	type	watt	lumen	K	CRI	en. class	driver/transformer	dimming	
SG9 / ring Ø 90 cm blue / black anvil / blue wires / black dimmer	110.040\/	constant current	LED board	12x1W 12W	1788	2700	0.5	_	constant current	push included	
SG12 / ring Ø 120 cm blue / black anvil / blue wires / black dimmer	110-240V	LED 350 mA	LED board	15x1W 15W	2235	2/00	85	D D	plug driver*	(memory last step)	

cable from lamp to dimmer 250 cm cable from dimmer to plug driver 180 cm

p. 106



Sorry Giotto / table lamp	voltage	source	type	watt	lumen	К	CRI	en. class	driver/transformer	dimming	
SG1 / blue ring / rough iron base / blue wire / black dimmer	110-240V**	constant current	LED board	4x1W	596	2700	85	D	constant current	push included	



Sorry Giotto / standing lamp	voltage	source	type	watt	lumen	К	CRI	en. class	driver/transformer	dimming
SG3 / blue rings / black base and stem / blue wires / black dimmer	110-240V	constant current LED 350 mA	LED board	16x1W 16W	2384	2700	85	D	constant current plug driver*	push included (memory last step)



Light Stick

[Finishes] // Nickel coating (metal plating process) is chosen by the designer for its elegant and warm finish. To prevent any natural oxidation process, it requires regular cleaning. In alternative to nickel coating, customized finishes (i.e. chrome plating) can be provided upon request.

[Note] // The **lumen** value refers to the rated lumen output of the light source; for the lamp's output please refer to our bim files (see website). / (*) Our LEDs can be dimmed by using compatible dimmers tested specifically to dim very low loads. We suggest checking the minimum load of the dimmer before installation. / (**) The plug driver 110-240V is supplied with the electrical plug suitable for the market of reference only. Please specify in stage of order if the destination of the product differs from your standard.

Light Stick / wall or ceiling lamp	voltage	source	type	watt	lumen	K	CRI	en. class	driver/transformer	dimming
LSP4B / black rod and base										
LSP4 / nickel rod and base				4x1W 4W	596					
LSP4G / satin gold rod and base	230V (110V available	constant current	LED board			2700	0.5	D	constant current	Triac*
LSP6B / black rod and base	with not dimmable driver)	LED 350 mA	LED board			2700	65		driver	mac
LSP6 / nickel rod and base				6x1W 6W	894					
LSP6G / satin gold rod and base										
LSP8B / black rod and base	2201/									
LSP8 / nickel rod and base	(110V available	constant current LED 350 mA	LED board	8x1W 8W	1192	2700	85	D	constant current driver	Triac*
LSP8G / satin gold rod and base	omoquosiy									
	LSP4 / nickel rod and base LSP4G / satin gold rod and base LSP6B / black rod and base LSP6 / nickel rod and base LSP6G / satin gold rod and base LSP8B / black rod and base LSP8 / nickel rod and base	LSP4 / nickel rod and base LSP4G / satin gold rod and base LSP6B / black rod and base LSP6 / nickel rod and base LSP6 / satin gold rod and base LSP6 / satin gold rod and base LSP8 / black rod and base LSP8 / nickel rod and base LSP8 / nickel rod and base LSP8 / nickel rod and base	LSP4 / nickel rod and base LSP4G / satin gold rod and base LSP6B / black rod and base LSP6 / nickel rod and base LSP6 / satin gold rod and base LSP6 / satin gold rod and base LSP8 / satin gold rod and base LSP8 / nickel rod and base	LSP4 / nickel rod and base LSP4G / satin gold rod and base LSP6B / black rod and base LSP6 / nickel rod and base LSP6G / satin gold rod and base LSP6G / satin gold rod and base LSP8B / black rod and base LSP8 / nickel rod and base	LSP4 / nickel rod and base LSP4G / satin gold rod and base LSP6B / black rod and base LSP6 / nickel rod and base LSP6G / satin gold rod and base LSP6G / satin gold rod and base LSP6G / satin gold rod and base LSP8B / black rod and base LSP8 / nickel rod and base	LSP4 / nickel rod and base LSP4G / satin gold rod and base LSP6B / black rod and base LSP6 / nickel rod and base LSP6 / satin gold rod and base LSP6 / satin gold rod and base LSP6G / satin gold rod and base LSP6G / satin gold rod and base LSP8B / black rod and base LSP8 / nickel rod and base	LSP4 / nickel rod and base LSP4 / nickel rod and base LSP4 / satin gold rod and base LSP6 / black rod and base LSP6 / nickel rod and base LSP6 / nickel rod and base LSP6 / satin gold rod and base LSP6 / satin gold rod and base LSP8 / black rod and base LSP8 / nickel rod and base	LSP4 / nickel rod and base LSP4 / satin gold rod and base LSP6 / satin gold rod and base LSP6 / nickel rod and base LSP6 / nickel rod and base LSP6 / satin gold rod and base LSP6 / nickel rod and base LSP8 / hickel rod and base LSP8 / nickel rod and base	LSP4 / nickel rod and base LSP4G / satin gold rod and base LSP6B / black rod and base LSP6 / nickel rod and base LSP6G / satin gold rod and base LSP6G / satin gold rod and base LSP6G / satin gold rod and base LSP8B / black rod and base LSP8 / nickel rod and base LSP8 / nickel rod and base	LSP4 / nickel rod and base LSP4G / satin gold rod and base LSP6B / black rod and base LSP6 / nickel rod and base LSP6 / satin gold rod and base LSP6 / nickel rod and base LSP8 / black rod and base LSP8 / nickel rod and base

	Light Stick / wall lamp	voltage	source	type	watt	lumen	K	CRI	en. class	driver/transformer	dimming
	LSPV6B / black vertical rod and base	230V									
	LSPV6 / nickel vertical rod and base	(110V available with not dimmable	constant current LED 350 mA	LED board	6x1W 6W	894	2700	85	D	constant current driver	Triac*
84 cm	LSPV6G / satin gold vertical rod and base	driver)									

H ledge 17 cm

Ø 9x3,5 cm | **(**

Ø 7x7 cm

p. 115

p. 116	Light Stick / table lamp	voltage	source	type	watt	lumen	K	CRI	en. class	driver/transformer	dimming
	LS6B / black rod / black base / black cable / black dimmer										
	LS6 / nickel rod / black base / black cable / black dimmer	110-240V	constant current LED 350 mA	LED board	6x1W 6W	894	2700	85	D	constant current plug driver**	push included (memory last step)
85 cm	LS6G / satin gold rod / black base / black cable / black dimmer										



183 cm Ø 8x8 cm | ■

Light Stick / standing lamp	voltage	source	type	watt	lumen	К	CRI	en. class	driver/transformer	dimming
LSF10B / black rod / black base / black wires / black dimmer										
LSF10 / nickel rod / black base / black wires / black dimmer	110-240V	constant current LED 350 mA	LED board	10x1W 10W	1490	2700	85	D	constant current plug driver**	push included (memory last step)
LSF10G / satin gold rod / black base / black wires / black dimmer										

Wa Wa

[Finishes] // Nickel coating (metal plating process) is chosen by the designer for its elegant and warm finish. To prevent any natural oxidation process, it requires regular cleaning. In alternative to nickel coating, customized finishes (i.e. chrome plating) can be provided upon request. / Untreated brass (an alloy of copper and zinc) is a very elegant finish, yellow-gold in colour, with an excellent corrosion resistance. We use it untreated, therefore it may oxidise with time. Regular cleaning helps preserving its original appearance and slow down the ageing process, which might be anyway accelerated by the weather, frequent handling or conditions of high humidity. / Copper is a very malleable and ductile metal, chosen for its high thermal and electrical conductivity, as well as for its typical reddish-orange colour. We use it untreated, therefore it may oxidise with time, forming a green patina. Regular cleaning helps preserving its original appearance and slow down the ageing process, which might be anyway accelerated by the weather, frequent handling or conditions of high humidity.

[Note] // The **lumen** value refers to the rated lumen output of the light source; for the lamp's output please refer to our bim files (see website). / (*) Our LEDs can be dimmed by using compatible dimmers tested specifically to dim very low loads. We suggest checking the minimum load of the dimmer before installation. / (**) The plug driver 110-240V is supplied with the electrical plug suitable for the market of reference only. Please specify in stage of order if the destination of the product differs from your standard.

p. 120



Wa Wa / table lamp	voltage	source	type	watt	lumen	K	CRI	en. class	driver/transformer	dimming
WW / nickel structure, base and sticks / glass lens / blue wires / black dimmer	110-240V	constant current LED 350 mA	LED board	3x1W 3W	447	2700	85	D	constant current plug driver**	push included (memory last step)

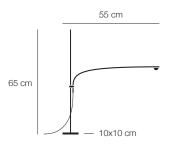
p. 121



Wa Wa / standing lamp	voltage	source	type	watt	lumen	К	CRI	en. class	driver/transformer	dimming
WWF / nickel structure, base and sticks / glass lens / black wires / black dimmer	110-240V	constant current	I ED boord	5x1W	745	2700	85	D	constant current	push included
WWFBR / brass base and structure / copper sticks / glass lens / black wires / black dimmer	110-2400	LED 350 mA	LED board	5W	745	2700	65	D	plug driver**	(memory last step)

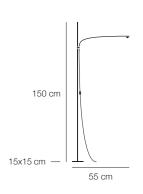
base cod. WWF: 20x20 cm





Uau / table lamp	voltage	source	type	watt	lumen	К	CRI	en. class	driver/transformer	dimming
UAU / nickel structure and base / glass lens / blue wire / black dimmer	110-240V	constant current LED 350 mA	LED board	1x1W	149	2700	85	D	constant current plug driver**	push included (memory last step)

p. 127

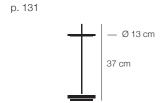


Uau / standing lamp	voltage	source	type	watt	lumen	K	CRI	en. class	driver/transformer	dimming
UAUF / nickel structure and base / glass lens / blue wire / black dimmer	110-240V	constant current LED 350 mA	LED board	1x1W	149	2700	85	D	constant current plug driver**	push included (memory last step)

Giulietta

[Finishes] // Untreated brass (an alloy of copper and zinc) is a very elegant finish, yellow-gold in colour, with an excellent corrosion resistance. We use it untreated, therefore it may oxidise with time. Regular cleaning helps preserving its original appearance and slow down the ageing process, which might be anyway accelerated by the weather, frequent handling or conditions of high humidity.

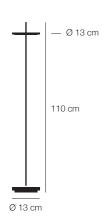
[Note] // The lumen value refers to the rated lumen output of the light source; for the lamp's output please refer to our bim files (see website).



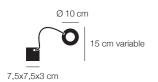
Giulietta BE / battery table lamp	battery	source	type	watt	lumen	К	CRI	en. class	battery charger	dimming
GBB / black hoop and base / brass rod	Li-iON 3,7V	constant voltage LED	LED boom	1x2,6W	100	2700	> 00		input 110/240V output 5V@1,2 A	included touch
GBBR / vintage brass hoop and base / brass rod	4100 mA/h	constant voltage LED	LED board	1X2,000	169	2700	>90	l G	(EU or UK plug only)	included todari







Giulietta BE / battery standing lamp	battery	source	type	watt	lumen	К	CRI	en. class	battery charger	dimming
GBFB / black hoop and base / brass rod	Li-iON 3,7V	constant voltage LED	LED board	1x2,6W	100	2700	>90		input 110/240V output 5V@1.2 A	included touch
GBFBR / vintage brass hoop and base / brass rod	4100 mA/h	Constant voltage LED	LED board	IXZ,DVV	189	2700	>90	G	(EU or UK plug only)	included touch

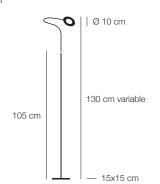


Giulietta / wall lamp	voltage	source	type	watt	lumen	К	CRI	en. class	driver/transformer	dimming
GPB / black structure / black hoop	110// 27 040//	constant voltage	LED board	1x2.6W	100	0700	. 00		constant valtage driver	included touch-less
GPNC / black structure / nickel hoop	110V or 240V	LED 5V	LED board	IXZ,OVV	189	2700	>90	G	constant voltage driver	(memory last step)

p. 135



Giulietta / USB table lamp	voltage	source	type	watt	lumen	K	CRI	en. class	driver/transformer	dimming	
GB / black structure / black hoop / black wire	110-240V	constant voltage	LED board	1x2,6W	190	2700	>90		USB plug driver	included touch-less	
GNC / black structure / nickel hoop / black wire	110-240V	LED 5V	LED board	1X2,000	189	2700	>90	G	(EU or UK plug only)	(memory last step)	



Giulietta / USB standing lamp	voltage	source	type	watt	lumen	K	CRI	en. class	driver/transformer	dimming
GFB / nickel base and rod / black flex / black hoop / black wire	- 110-240V	constant voltage	LED board	1x2.6W	189	2700	> 00		USB plug driver	included touch-less
GFNC / nickel base and rod / black flex / nickel hoop / black wire	110-2400	LED 5V	LED board	182,000	169	2700	>90	d	(EU or UK plug only)	(memory last step)

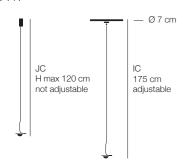


Jackie O

[Finishes] // Nickel coating (metal plating process) is chosen by the designer for its elegant and warm finish. To prevent any natural oxidation process, it requires regular cleaning. In alternative to nickel coating, customized finishes (i.e. chrome plating) can be provided upon request. / Satin Steel - the standard modular metal bases are composed of a satin steel plate mounted on a white lacquered metal frame and fixed to it by nickel square-head screws. On request we can supply the plate white matt lacquered as the frame or in different RAL colours.

[Note] // The **lumen** value refers to the rated lumen output of the light source; for the lamp's output please refer to our bim files (see website). / (*) Our LEDs can be dimmed by using compatible dimmers tested specifically to dim very low loads. We suggest checking the minimum load of the dimmer before installation

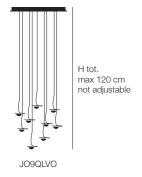
p. 141



Jackie O / mod. JC/IC / recessed pendant lamp for plasterboard ceiling	voltage	source	type	watt	lumen	K	CRI	en. class	driver/transformer	dimming
JOJCLVO / mod. JC / nickel jack connection / blue wire / nickel curl		constant voltage	LED board	1x1.1W	63	2700	90	0	not included	
JOICLVO / mod. IC / nickel plate with tensioner / blue wire / nickel curl	_	24V LED	LED board	IXI,IVV	63	2700	90	G	available on request	-

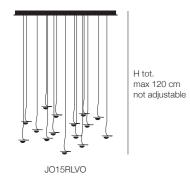
installation hole Jackie O JC Ø 1,25 cm installation hole Jackie O IC Ø 5,5 cm max plasterboard thickness 1,25 cm

p. 142



Jackie O Chandelier / pendant lamp	voltage	source	type	watt	lumen	К	CRI	en. class	driver/transformer	dimming
JO6QLVO / satin steel base 30x30 cm / blue wires / nickel curls				6x1,1W 6,6W	378					
JO9QLVO / satin steel base 30x30 cm / blue wires / nickel curls	240V (available 110V DALI dimmable)	constant voltage 24V LED	LED board	9x1,1W 9,9W	567	2700	90	G	constant voltage driver	Triac*
JO12QLVO / satin steel base 30x30 cm / blue wires / nickel curls				12x1,1W 13,2W	756	1				

p. 142



Jackie O Chandelier / pendant lamp	voltage	source	type	watt	lumen	K	CRI	en. class	driver/transformer	dimming
JO15QLVO / satin steel base 60x60 cm / blue wires / nickel curls				15x1,1W	045					
JO15RLVO / satin steel base 150x30 cm / blue wires / nickel curls				16,5W	945					
JO20QLVO / satin steel base 60x60 cm / blue wires / nickel curls	110V or 240V	constant voltage	LED board	20x1,1W	1260	2700	90	G	constant voltage	Triac*
JO20RLVO / satin steel base 150x30 cm / blue wires / nickel curls	1100 01 2400	24V LED	LLD board	22W	1200	2700	90	ď	driver	mac
JO24QLVO / satin steel base 60x60 cm / blue wires / nickel curls				24x1,1W	1512					
JO24RLVO / satin steel base 150x30 cm / blue wires / nickel curls				26,4W	1312					



PostKrisi

[Finishes] // Hand painting is chosen for its deliberate textured effect and uniqueness of result. Any irregularities or unevenness in the coating cannot be considered defect, but rather a hallmark of the artisanal crafting process. / Untreated brass (an alloy of copper and zinc) is a very elegant finish, yellow-gold in colour, with an excellent corrosion resistance. We use it untreated, therefore it may oxidise with time. Regular cleaning helps preserving its original appearance and slow down the ageing process, which might be anyway accelerated by the weather, frequent handling or conditions of high humidity. / Copper is a very malleable and ductile metal, chosen for its high thermal and electrical conductivity, as well as for its typical reddish-orange colour. We use it untreated, therefore it may oxidise with time, forming a green patina. Regular cleaning helps preserving its original appearance and slow down the ageing process, which might be anyway accelerated by the weather, frequent handling or conditions of high humidity. / Nickel coating (metal plating process) is chosen by the designer for its elegant and warm finish. To prevent any natural oxidation process, it requires regular cleaning. In alternative to nickel coating, customized finishes (i.e. chrome plating) can be provided upon request. / Satin Steel - the standard modular metal bases are composed of a satin steel plate mounted on a white lacquered metal frame and fixed to it by nickel square-head screws. On request we can supply the plate white matt lacquered as the frame or in different RAL colours.

[Note] // The **lumen** value refers to the rated lumen output of the light source; for the lamp's output please refer to our bim files (see website). / (*) LED bulbs can be dimmed using compatible dimmers, which have been tested specifically for dimming very low loads. The manufacturers of LED bulbs are required to draw up a list of suggested dimmers for the dimming of their products, with an indication of the maximum number of bulbs dimmable with the various types of dimmer. / (**) The plug driver 110-240V is supplied with the electrical plug suitable for the market of reference only. Please specify in stage of order if the destination of the product differs from your standard. / (***) Our LEDs can be dimmed by using compatible dimmers tested specifically to dim very low loads. We suggest checking the minimum load of the dimmer before installation.

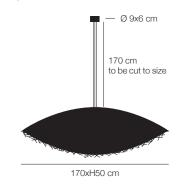
p. 148



PostKrisi 50/51 / pendant lamp	voltage	source	type	watt	lumen	K	CRI	en. class	driver/transformer	dimming
PK50LN / PostKrisi 50 / shade 85x35 cm natural / grey braided cable / nickel base	110V (bulb not		F07.1 #	4 004	000	0700		_		IODT/T: +
PK51LN / PostKrisi 51 / shade 115x40 cm natural / grey braided cable / nickel base	supplied)-230V	mains voltage LED	E27 bulb	1x8W	900	2700	>80	E	-	IGBT/Triac*
PK50LW / PostKrisi 50 / shade 85x35 cm white / grey braided cable / nickel base										
PK51LW / PostKrisi 51 / shade 115x40 cm white / grey braided cable /nickel base										
PK50LG / PostKrisi 50 / shade 85x35 cm gold / grey braided cable / nickel base	110V (bulb not	and a subtract LED	E27 bulb	1x7W	000	2700		_		IODT/Tite of
PK51LG / PostKrisi 51 / shade 115x40 cm gold / grey braided cable / nickel base	supplied)-230V	mains voltage LED	silver crowned	1X/VV	600	2700	>80	F	-	IGBT/Triac*
PK50LS / PostKrisi 50 / shade 85x35 cm silver / grey braided cable / nickel base										
PK51LS / PostKrisi 51 / shade 115x40 cm silver / grey braided cable / nickel base										

weight: PK50 1,5 kg / PK51 2,8 kg

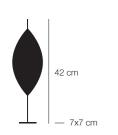
p. 148



PostKrisi 52 / pendant lamp	voltage	source	type	watt	lumen	К	CRI	en. class	driver/transformer	dimming
PK52LN / natural shade / grey braided cables / nickel base	110V (bulb not supplied)-230V	mains voltage LED	E27 bulb	3x8W 24W	2700	2700	>80	Е	-	IGBT/Triac*
PK52LW / white shade / grey braided cables / nickel base										
PK52LG / gold shade / grey braided cables / nickel base	110V (bulb not supplied)-230V	mains voltage LED	E27 bulb silver crowned	3x7W 21W	1800	2700	>80	F	-	IGBT/Triac*
PK52LS / silver shade / grey braided cables / nickel base										

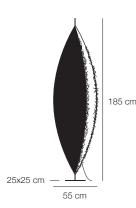
weight 3 kg

p. 153



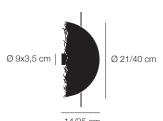
Malagolina / table lamp	voltage	source	type	watt	lumen	К	CRI	en. class	driver/transformer	dimming
PKM10LN / natural shade / nickel base and structure / blue wire / black dimmer										
PKM10LW / white shade / nickel base and structure / blue wire / black dimmer	110-240V	constant current	LED board	2x1W	298	2700	85	D	constant current	push included
PKM10LG / gold shade / nickel base and structure / blue wire / black dimmer	110-2404	LED 350 mA	LED board	2W	290	2700	65		plug driver**	(memory last step)
PKM10LS / silver shade / nickel base and structure / blue wire / black dimmer										





PostKrisi 100 / standing lamp	voltage	source	type	watt	lumen	К	CRI	en. class	driver/transformer	dimming
PKF100W / white shade / nickel base and structure / black wires / black dimmer										
PKF100G / gold shade / nickel base and structure / black wires / black dimmer	110-240V	constant current LED 350 mA	LED board	8x1W 8W	1192	2700	85	D	constant current plug driver**	push included (memory last step)
PKF100S / silver shade / nickel base and structure / black wires / black dimmer										

p. 158



PostKrisi 21 / 40 / wall lamp	voltage	source	type	watt	lumen	K	CRI	en. class	driver/transformer	dimming
PKP21LN / PostKrisi W 21 / shade Ø 21 cm natural / nickel base										
PKP21LW / PostKrisi W 21 / shade Ø 21 cm white / nickel base										
PKP21LG / PostKrisi W 21 / shade Ø 21 cm gold / nickel base										
PKP21LS / PostKrisi W 21 / shade Ø 21 cm silver / nickel base	110-240V	constant current LED 350 mA	LED board	2x1W 2W	298	2700	85	D	constant current driver	NO
PKP40LW / PostKrisi W 40 / shade Ø 40 cm white / nickel base										
PKP40LG / PostKrisi W 40/ shade Ø 40 cm gold / nickel base										
PKP40LS / PostKrisi W 40 / shade Ø 40 cm silver / nickel base										

Ø 21 cm: rod H 22 cm Ø 40 cm: rod H 60 cm

p. 161



PostKrisi 70 / ceiling or wall lamp	voltage	source	type	watt	lumen	K	CRI	en. class	driver/transformer	dimming	
PKCW7LVOG / gold shade	230V (available 110V	constant current	COB LED	1x15W	2187	2700	>80		constant current driver	Triac	
PKCW7LVOS / silver shade	DALI dimmable)	LED 450 mA	COB LED	IXIOVV	2107	2700	>00		Constant current unver	mac	

p. 162



PostKrisi 49 / pendant lamp	voltage	source	type	watt	lumen	K	CRI	en. class	driver/transformer	dimming
PK494LWG / shade Ø 40 cm white/gold / white braided cable / white base										
PK494LWS / shade Ø 40 cm white/silver / white braided cable / white base	110V (bulb not	mains voltage LED	E27 bulb	1x7W	600	2700	>80			IGBT/Triac*
PK496LWG / shade Ø 60 cm white/gold / white braided cable / white base	supplied)-230V	mains voltage LED	silver crowned	12/7	800	2700	>60	F	-	IGB1/ IIIac
PK496LWS / shade Ø 60 cm white/silver / white braided cable / white base										

weight: Ø 40 cm 1 kg / Ø 60 cm 1,5 kg

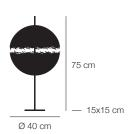




PostKrisi 49 / pendant lamp	voltage	source	type	watt	lumen	К	CRI	en. class	driver/transformer	dimming
PK498LWG / shade Ø 80 cm white/gold / white braided cable / white base										
PK498LWS / shade Ø 80 cm white/silver / white braided cable / white base	110V (bulbs not	mains voltage LED	E27 bulb	3x7W	1800	2700	>80	_		IGBT/Triac*
PK4910LWG / shade Ø 100 cm white/gold / white braided cable / white base	supplied)-230V	mains voitage LED	silver crowned	21W	1800	2700	>60		-	IGB1/IIIaC
PK4910LWS / shade Ø 100 cm white/silver / white braided cable / white base										

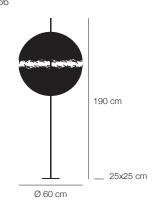
weight: Ø 80 cm 2,8 kg / Ø 100 cm 3 kg

p. 165



PostKrisi 61 / table lamp	voltage	source	type	watt	lumen	K	CRI	en. class	driver/transformer	dimming
PK61LN / natural shades / black base / brass rod / black cable and dimmer										
PK61LNNC / natural shades / nickel rod and base / black cable and dimmer	110V (bulbs not	mains voltage LED	E27 bulb	3x8W	2700	2700	>80	_		push included
PK61LW / white shades / black base / brass rod / black cable and dimmer	supplied)-230V	mains voitage LED	E27 DuiD	24W	2700	2700	>60		-	(memory last step)
PK61LWNC / white shades / nickel rod and base / black cable and dimmer										

p. 166



PostKrisi 64 / standing lamp	voltage	source	type	watt	lumen	K	CRI	en. class	driver/transformer	dimming
PK64LN / natural shades / black base / brass rod / black cable and dimmer										
PK64LNNC / natural shades / nickel rod and base / black cable and dimmer	110V (bulbs not	maine valtere I FD	E27 bulb	3x8W	2700	2700	>80	_		push included
PK64LW / white shades / black base / brass rod / black cable and dimmer	supplied)-230V	mains voltage LED	E27 DUID	24W	2700	2700	>80		-	(memory last step)
PK64LWNC / white shades / nickel rod and base / black cable and dimmer										

p. 168



PostKrisi 65 / pendant lamp	voltage	source	type	watt	lumen	K	CRI	en. class	driver/transformer	dimming
PK65LN / shades Ø 40 cm natural / brass structure / black cable and base										
PK65LNNC / shades Ø 40 cm natural / nickel structure and base / black cable	110V (bulbs not	mains voltage LED	E27 bulb	3x8W	2700	2700	>80	_		IGBT/Triac*
PK65LW / shades Ø 40 cm white / brass structure / black cable and base	supplied)-230V	mains voitage LED	E27 Duib	24W	2700	2700	>00		-	IGB1/ IIIac
PK65LWNC / shades Ø 40 cm white / nickel structure and base / black cable										

H 200 cm / H rod 63 cm / weight 2,5 kg



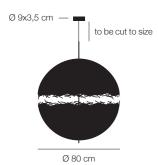




PostKrisi 66 / pendant lamp	voltage	source	type	watt	lumen	K	CRI	en. class	driver/transformer	dimming
PK66LN / shades Ø 60 cm natural / brass structure / black cable and base										
PK66LNNC / shades Ø 60 cm natural / nickel structure and base / black cable	110V (bulbs not	mains voltage LED	E27 bulb	3x8W	2700	2700	>80	_		IGBT/Triac*
PK66LW / shades Ø 60 cm white / brass structure / black cable and base	supplied)-230V	mains voltage LLD	E27 build	24W	2700	2700	700	_	-	IGD1/ IIIac
PK66LWNC / shades Ø 60 cm white / nickel structure and base / black cable										

H 210 cm / H rod 83 cm / weight 3,5 kg

p. 168



PostKrisi 67 / pendant lamp	voltage	source	type	watt	lumen	K	CRI	en. class	driver/transformer	dimming
PK67LN / shades Ø 80 cm natural / brass structure / black cable and base										
PK67LNNC / shades Ø 80 cm natural / nickel structure and base / black cable	110V (bulbs not supplied)-230V	mains voltage LED	E27 bulb	3x8W	2700	2700	>80	E		IGBT/Triac*
PK67LW / shades Ø 80 cm white / brass structure / black cable and base	supplied)-230V	mains voitage LED	E27 DUID	24W	2700	2700	>00		-	IGB1/ IIIaC
PK67LWNC / shades Ø 80 cm white / nickel structure and base / black cable										

voltage

110V or 230V

source

constant voltage 24V LED

type

LED board

watt

6x1,1W 6,6W

10x1,1W 11W

14x1,1W 15,4W

20x1,1W 22W 40x1,1W 44W

lumen

378


630

882

1260 2520 2700

H 220 cm / H rod 100 cm / weight 5 kg

p. 170



H total not adj	ustable

H total not adjustable

PostKrisi Chandelier / pendant lamp	
CPK3QLVO / satin steel base 30x30 cm / 3xPK14	4 / H 180 cm

CPK5QLVO / satin steel base 30x30 cm / 5xPK14 / H 180 cm	
CPK7CLVO / satin steel base Ø 40 cm / 7xPK14 / H 180 cm	
CPK7QLVO / satin steel base 60x60 cm / 7xPK14 / H 180 cm	
CPK7RLVO / satin steel base 90x30 cm / 3xPK20 - 4xPK14 / H 180 cm	
CPK10CLVO / satin steel base Ø 78 cm / 4xPK20 - 6xPK14 / H 300 cm	
CPK20CLVO / satin steel base Ø 78 cm / 8xPK20 - 12xPK14 / H 300 cm	

PK14 = PostKrisi sphere Ø 14 cm natural with jack PK20 = PostKrisi sphere Ø 20 cm natural with jack

CRI

90

en. class

driver/transformer

constant voltage driver

dimming

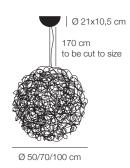
Fil de Fer

[Finishes] // Nickel coating (metal plating process) is chosen by the designer for its elegant and warm finish. To prevent any natural oxidation process, it requires regular cleaning. In alternative to nickel coating, customized finishes (i.e. chrome plating) can be provided upon request. / Rough iron (untreated metal) is chosen by the designer specifically because of its uniqueness and its natural ageing property. The appearance of any uneven rust patches does not constitute a defect, since it is a typical sign of the ageing process, which might be considerably accelerated in conditions of high humidity or direct exposure to outdoor weathering. / Satin Steel - the standard modular metal bases are composed of a satin steel plate mounted on a white lacquered metal frame and fixed to it by nickel square-head screws. On request we can supply the plate white matt lacquered as the frame or in different RAL colours

[Cables] // (s) suspension cable. / (el) electrical cable.

[Note] // The lumen value refers to the rated lumen output of the light source; for the lamp's output please refer to our bim files (see website).

p. 177



Fil de Fer / pendant lamp	voltage	source	type	watt	lumen	К	CRI	en. class	driver/transformer	dimming
F5SL / Ø 50 cm aluminium / steel cable ^(s) / grey braided cable ^(e) / nickel base			044.8	12x0,8W 9,6W	828	2700				
F5SLG / Ø 50 cm matt gold anodized / steel cable ^(s) / gold braided cable ^(e) / gold-plated base										
F7SL / Ø 70 cm aluminium / steel cable ^(s) / grey braided cable ^(e) / nickel base	230V (110V available			18x0,8W	1242		00			Triac
F7SLG / Ø 70 cm matt gold anodized / steel cable ^(s) / gold braided cable ^(e) / gold-plated base	with not dimmable driver)		G4 bulb	14,4W			80	G	constant voltage driver	Iriac
F10SL / Ø 100 cm aluminium / steel cable ^(s) / grey braided cable ^(e) / nickel base				24x0,8W 19,2W	1050					
F10SLG / Ø 100 cm matt gold anodized / steel cable ^(s) / gold braided cable ^(e) / gold-plated base					1656					

weight: Ø 50 8 kg / Ø 70 10 kg / Ø 100 16 kg

p. 181

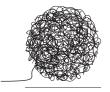


Nuvola / pendant lamp	voltage	source	type	watt	lumen	К	CRI	en. class	driver/transformer	dimming
FNVAL / mod. A / aluminium / steel cables ^(s) / grey braided cable ^(e) / nickel base				24x0,8W 19,2W	1656					
FNVEL / mod. E / aluminium / steel cables(s) / grey braided cable(e) / nickel base	110V* or 230V	230V low voltage LED 12Vdc	G4 bulb	36x0,8W 28,8W	2484	2700	80	G	constant voltage driver	Triac
FNVFL / mod. F / aluminium / steel cables ^(s) / grey braided cable ^(e) / nickel base				44x0,8W 35,2W	3036					

* mod. A 110V available with not dimmable driver Further dimensions and gold finish available on request.

mod. A / 120x50x H 35 cm / weight 10 kg mod. E / 200x80x H 50 cm / weight 14 kg mod. F / 240x140x H 50 cm / weight 21 kg cables 170 cm to be cut to size

p. 185




Ø 30/50/70/100 cm

		I	I	I	l	l	l			
Fil de Fer / floor lamp	voltage	source	type	watt	lumen	K	CRI	en. class	driver/transformer	dimming
F3L / Ø 30 cm aluminium / grey braided cable / black dimmer		low voltage LED 12Vdc		8x0,8W	552				constant voltage plug driver	
F3LG / Ø 30 cm gold / gold braided cable / black dimmer				6,4W	302					
F5L / Ø 50 cm aluminium / grey braided cable / black dimmer	- 110-240V			10x0,8W	690					
F5LG / Ø 50 cm gold / gold braided cable / black dimmer			G4 bulb	W8	090	2700	80	G		push included
F7L / Ø 70 cm aluminium / grey braided cable / black dimmer	110-240V		G4 Duib	15x0,8W	1035	2700	80	d		(memory last step)
F7LG / Ø 70 cm gold / gold braided cable / black dimmer				12W	1035					
F10L / Ø 100 cm aluminium / grey braided cable / black dimmer				20x0,8W 16W	1380					
F10LG / Ø 100 cm gold / gold braided cable / black dimmer					1380					

12V cable: 170 cm / plug cable: 180 cm







Sweet Light Chandelier / pendant lamp	voltage	source	type	watt	lumen	K	CRI	en. class	driver/transformer	dimming
CSL3QL / 3x Sweet Light Ø 10 cm / satin base 30x30 cm / H 180 cm	110V or 230V	low voltage LED 12Vdc	G4 bulb	3x0,8W 2,4W	207	2700	80	G	low voltage driver	NO
CSL5QL / 5x Sweet Light Ø 10 cm / satin base 30x30 cm / H 180 cm		low voltage LED 12Vdc		5x0,8W 4W	345				constant voltage driver	
CSL7CL / 7x Sweet Light Ø 10 cm / satin base Ø 40 cm / H 180 cm	230V (110V available with not dimmable driver)			7x0,8W	483					
CSL7QL / 7x Sweet Light Ø 10 cm / satin base 60x60 cm / H 180 cm				5,6W	400					
CSL10CL / 10x Sweet Light Ø 10 cm / satin base Ø 78 cm / H 180 cm			G4 bulb	10x0,8W 8W	690	2700	80	G		Triac
CSL15QL / 15x Sweet Light Ø 10 cm / satin base 60x60 cm / H 300 cm				15x0,8W 12W	1035	_				
CSL20CL / 20x Sweet Light Ø 10 cm / satin base Ø 78 cm / H 300 cm				20x0,8W 16W	1380					
CSL35CL / 35x Sweet Light Ø 10 cm / satin base Ø 78 cm / H 400 cm				35x0,8W 28W	2415					

Standard version with aluminium Sweet Light spheres.

p. 190



Sweet Light / table lamp	voltage	source	type	watt	lumen	K	CRI	en. class	driver/transformer	dimming
SLL / Ø 10 cm aluminium / blue wire		V low voltage LED 12Vdc			69	2700	80	G	constant voltage plug driver	
SLLBR / Ø 10 cm brass / blue wire	110-240V		G4 bulb	1x0,8W						push included (memory last step)
SLLS / Ø 10 cm silver / blue wire										

cable: 250 cm



Uomo della Luce S / table lamp	voltage	source	type	watt	lumen	К	CRI	en. class	driver/transformer	dimmer
USL / rough iron structure / sphere Ø 10 cm aluminium / black dimmer / black wires	110-240V	low voltage LED 12Vdc	G4 bulb	1x0,8W	69	2700	80	G	constant voltage plug driver	push included (memory last step)





Lucenera

[Finishes] // Nickel coating (metal plating process) is chosen by the designer for its elegant and warm finish. To prevent any natural oxidation process, it requires regular cleaning. In alternative to nickel coating, customized finishes (i.e. chrome plating) can be provided upon request. / Carbon tubes. The production of the tubes is partially craftmade. Any imperfection in the texture is a peculiarity of the product and sign of craftsmanship. The quality of the tubes is guaranteed by using LED bulbs only, preferably with the max wattage included in our standard products.

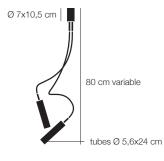
[Note] // The **lumen** value refers to the rated lumen output of the light source; for the lamp's output please refer to our bim files (see website). / (*) LED bulbs can be dimmed using compatible dimmers, which have been tested specifically for dimming very low loads. The manufacturers of LED bulbs are required to draw up a list of suggested dimmers for the dimming of their products, with an indication of the maximum number of bulbs dimmable with the various types of dimmer

p. 197



Lucenera 504 / pendant lamp	voltage	source	type	watt	lumen	К	CRI	en. class	driver/transformer	dimming	
L504L / black tube and base / metal braided cable / nickel details	110V (bulb not	110V (bulb not supplied)-230V mains voltage LED	OLKO bulls	1 of FW	975	2000	- 00	G	-	ICDT/Trice*	
L504LW / white tube and base / metal braided cable / nickel details	supplied)-230V		GU10 bulb	1x5,5W	3/5	3000	>90			IGBT/Triac*	

p. 198



Lucenera 206 / ceiling lamp	voltage	source	type	watt	lumen	K	CRI	en. class	driver/transformer	dimming
L20680L / black tubes/base/flexible pipes / nickel details	110V (bulbs not	mains voltage LED	GU10 bulb	2x5,5W	750	3000	>90	0		IGBT/Triac*
L20680LW / white tubes/base/flexible pipes / nickel details	supplied)-230V			11W	750	3000	>90	l G	-	IGB1/IIIaC

p. 199-201





tubes Ø 5,6x24 cm

Lucenera 502 / 503 / wall lamp	voltage	source	type	watt	lumen	K	CRI	en. class	driver/transformer	dimming
L502L / Lucenera 502 / black tube/base/rod / nickel details	110V (bulb not	maina valtana I FD	CLI10 buille	1x5,5W	375	3000	>90			NO on/off switch
L502LW / Lucenera 502 / white tube/base/rod / nickel details	supplied)-230V	mains voltage LED	GU10 bulb	IXO,OVV	375	3000	>90	G		included
L503L / Lucenera 503 / black tubes/base/rods / nickel details										NO
L503LW / Lucenera 503 / white tubes/base/rods / nickel details	110V (bulbs not supplied)-230V	mains voltage LED	GU10 bulb	2x5,5W 11W	750	3000	>90	G	-	on/off switch

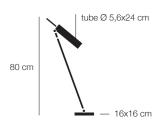
base 10x10x3,5 cm H ledge 35/50 cm





Lucenera 506 / standing lamp	voltage	source	type	watt	lumen	K	CRI	en. class	driver/transformer	dimmer
L506L / black tube/base/stand / nickel details	110V (bulb not	mains voltage LED	CL 11 O los silos	1x5.5W	075	2000	- 00			included
L506LW / white tube/base/stand / nickel details	supplied)-230V	mains voltage LED	GU10 bulb	1x5,5vv	375	3000	>90	G	_ (n	memory last step)

p. 203



Lucenera 500 / table lamp	voltage	source	type	watt	lumen	К	CRI	en. class	driver/transformer	dimmer	
L500L / black tube/base/stand / nickel details	230V (110V available wih on/off - bulb not	mains voltage LED	GU10 bulb	1x5.5W	375	3000	>90			included	
L500LW / white tube/base/stand / nickel details	supplied)	mains voltage LED	GO TO BUID	1x5,5	3/5	3000	>90	G	- -	(memory 0%)	

Stchu-Moon

[Finishes] // Rough iron (untreated metal) is chosen by the designer specifically because of its uniqueness and its natural ageing property. The appearance of any uneven rust patches does not constitute a defect, since it is a typical sign of the ageing process, which might be considerably accelerated in conditions of high humidity or direct exposure to outdoor weathering. / Nickel coating (metal plating process) is chosen by the designer for its elegant and warm finish. To prevent any natural oxidation process, it requires regular cleaning. In alternative to nickel coating, customized finishes (i.e. chrome plating) can be provided upon request.

[Cables] // (s) suspension cable. / (el) electrical cable.

[Note] // The lumen value refers to the rated lumen output of the light source; for the lamp's output please refer to our bim files (see website). / (*) LED bulbs can be dimmed using compatible dimmers, which have been tested specifically for dimming very low loads. The manufacturers of LED bulbs are required to draw up a list of suggested dimmers for the dimming of their products, with an indication of the maximum number of bulbs dimmable with the various types of dimmer. / (**) The plug driver 110-240V is supplied with the electrical plug suitable for the market of reference only. Please specify in stage of order if the destination of the product differs from your standard.



Stchu-Moon 02 / pendant lamp	voltage	source	type	watt	lumen	K	CRI	en. class	driver/transformer	dimming
SM24LS / Ø 40 cm silver (exterior black) / steel spoons / black cable and base										
SM24LG / Ø 40 cm gold (exterior black) / steel spoons / black cable and base										
SM24LC / Ø 40 cm copper (exterior black) / steel spoons / black cable and base	230V (110V o palloble	constant voltage 24V	LED board	2x3,9W	840	2700	80	Е	constant voltage driver	Trion
SM26LS / Ø 60 cm silver (exterior black) / steel spoons / black cable and base	(110V available on request)		LED board	7,8W	840	2700	80		constant voltage unver	Triac
SM26LG / Ø 60 cm gold (exterior black) / steel spoons / black cable and base										
SM26LC / Ø 60 cm copper (exterior black) / steel spoons / black cable and base										





Stchu-Moon 02 / pendant lamp	voltage	source	type	watt	lumen	К	CRI	en. class	driver/transformer	dimming
SM28LS / Ø 80 cm silver (exterior black) / steel spoons / steel cable ^(s) / black cable ^(e) and base										
SM28LG / Ø 80 cm gold (exterior black) / steel spoons / steel cable (s) / black cable (e) and base										
SM28LC / Ø 80 cm copper (exterior black) / steel spoons / steel cable $^{(s)}$ / black cable $^{(e)}$ and base	230V (110V available	constant voltage 24V	LED board	4x3,9W	1680	2700	80	_	constant voltage driver	Triac
SM210LS / Ø 100 cm silver (exterior black) / steel spoons / steel cable $^{(\!s\!)}$ / black cable $^{(\!s\!)}$ and base	on request)		LED Board	15,6W	1000	2700	80		constant voltage unver	mac
SM210LG / Ø 100 cm gold (exterior black) / steel spoons / steel cable $^{\!\!\!(s)}$ / black cable $^{\!\!\!(s)}$ and base										
$SM210LC\ /\ \emptyset\ 100\ cm\ copper\ (exterior\ black)\ /\ steel\ spoons\ /\ steel\ cable^{(s)}\ /\ black\ cable^{(e)}\ and\ base$										

weight: Ø 80 cm 6,5 kg / Ø 100 cm 7,5 kg

p. 209



Stchu-Moon 02 / pendant lamp with bulbs	voltage	source	type	watt	lumen	K	CRI	en. class	driver/transformer	dimming
SM24230LS / Ø 40 cm silver (exterior black) / black cable / nickel base										
SM24230LG / Ø 40 cm gold (exterior black) / black cable / nickel base										
SM24230LC / Ø 40 cm copper (exterior black) / black cable / nickel base	110V (bulb not	and an alternal ED	E27 bulb	1x7W	000	0700		_	-	IGBT/Triac*
SM26230LS / Ø 60 cm silver (exterior black) / black cable / nickel base	supplied)-230V	mains voltage LED	silver crowned	IX/VV	600	2700	>80	F		IGB1/Inac*
SM26230LG / Ø 60 cm gold (exterior black) / black cable / nickel base										
SM26230LC / Ø 60 cm copper (exterior black) / black cable / nickel base										

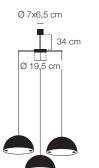
weight: Ø 40 cm 1,8 kg / Ø 60 cm 2,8 kg

p. 209



Stchu-Moon 02 / pendant lamp with bulbs	voltage	source	type	watt	lumen	К	CRI	en. class	driver/transformer	dimming
SM28230LS / Ø 80 cm silver (exterior black) / black cables / nickel base										
SM28230LG / Ø 80 cm gold (exterior black) / black cables / nickel base										
SM28230LC / Ø 80 cm copper (exterior black) / black cables / nickel base	110V (bulbs not	mains voltage LED	E27 bulb	3x7W	4000	0700		_		IODT#: +
SM210230LS / Ø 100 cm silver (exterior black) / black cables / nickel base	supplied)-230V		silver crowned	21W	1800	2700	>80	F	-	IGBT/Triac*
SM210230LG / Ø 100 cm gold (exterior black) / black cables / nickel base										
SM210230LC / Ø 100 cm copper (exterior black) / black cables / nickel base										

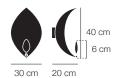
weight: Ø 80 cm 6,5 kg / Ø 100 cm 7,5 kg



3x Ø 40 cm
H max 190 cm / tot. Ø 105 cm / weight 13,5 cm
3x Ø 60 cm
H max 200 cm / tot, Ø 145 cm / weight 18.5 cm

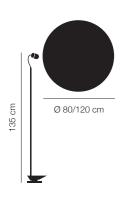
Stchu-Moon Chandelier / pendant lamp	voltage	source	type	watt	lumen	К	CRI	en. class	driver/transformer	dimming
SM234LS / Ø 40 cm silver (exterior black) / steel spoons / black cables and structure										
SM234LG / Ø 40 cm gold (exterior black) / steel spoons / black cables and structure										
SM234LC / Ø 40 cm copper (exterior black) / steel spoons / black cables and structure	230V (110V available 110V	constant voltage 24V	LED board	6x3,9W	2520	2700	80	F	constant voltage driver	Triac
SM236LS / Ø 60 cm silver (exterior black) / steel spoons / black cables and structure	or push dimm.)		ELD Board	23,4W	2320	2700	80	'	constant voltage unvei	IIIac
SM236LG / Ø 60 cm gold (exterior black) / steel spoons / black cables and structure										
SM236LC / Ø 60 cm copper (exterior black) / steel spoons / black cables and structure										





Stchu-Moon 05 / wall lamp	voltage	source	type	watt	lumen	K	CRI	en. class	driver/transformer	dimming
SM5LS / silver (exterior white) / steel spoon / white base	9001									
SM5LG / gold (exterior white) / steel spoon / white base	230V (110V available 110V or push dimm.)	constant voltage 24V	LED board	1x3,9W	420	2700	80	F	constant voltage driver	Triac
SM5LC / copper (exterior white) / steel spoon / white base										

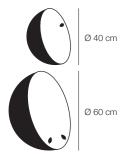
p. 216



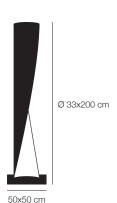
Stchu-Moon 08 / wall/standing lamp	voltage	source	type	watt	lumen	K	CRI	en. class	driver/transformer	dimming
SM88LS / Ø 80 cm silver (exterior grey matt) / nickel light structure / black anvil										
SM88LG / Ø 80 cm gold (exterior grey matt) / nickel light structure / black anvil										
SM88LC / Ø 80 cm copper (exterior grey matt) / nickel light structure / black anvil	440.040\/	lauraltana LED 40V	OLUE O built	47.514	000	3000	00	_	constant voltage	push included
SM812LS / Ø 120 cm silver (exterior grey matt) / nickel light structure / black anvil	110-240V	low voltage LED 12V	GU5.3 bulb	1x7,5W	630	3000	90	F	plug driver**	(memory last step)
SM812LG / Ø 120 cm gold (exterior grey matt) / nickel light structure / black anvil										
SM812LC / Ø 120 cm copper (exterior grey matt) / nickel light structure / black anvil										

H recommended distance from lamp to disc 25 cm ca

p. 218



Stchu-Moon 01 / floor lamp	voltage	source	type	watt	lumen	K	CRI	en. class	driver/transformer	dimming
SM14LS / Ø 40 cm silver (ext. black) / steel spoon / metal braided cable / black dimmer/cable										
SM14LG / Ø 40 cm gold (ext. black) / steel spoon / metal braided cable / black dimmer/cable				1x3,9W	420					
SM14LC / Ø 40 cm copper (ext. black) / steel spoon / metal braided cable / black dimmer/cable	110-240V	constant valtage Q4V	LED board			2700	80	_	constant voltage	push included
SM16LS / Ø 60 cm silver (ext. black) / steel spoons / metal braided cable / black dimmer/cable	- 110-240V	constant voltage 24V	LED board			2700	80	F	plug driver**	(memory last step)
SM16LG / Ø 60 cm gold (ext. black) / steel spoons / metal braided cable / black dimmer/cable				2x3,9W 7,8W	840					
SM16LC / Ø 60 cm copper (ext. black) / steel spoons / metal braided cable / black dimmer/cable										



Stchu-Moon 09 / standing lamp	voltage	source	type	watt	lumen	К	CRI	en. class	driver/transformer	dimming
SM9LS / silver (rough iron ext.) / steel spoons / metal braided cable / black dimmer/cable										
SM9LG / gold (rough iron ext.) / steel spoons / metal braided cable / black dimmer/cable	110-240V	constant voltage 24V (1x candle included)	LED board	2x3,9W 7,8W	840	2700	80	F	constant voltage plug driver**	push included (memory last step)
SM9LC / copper (rough iron ext.) / steel spoons / metal braided cable / black dimmer/cable										







Stchu-Moon SR / semi-recessed lamp for plasterboard ceiling	voltage	source	type	watt	lumen	К	CRI	en. class	driver/transformer	dimming
SMSI6BG / Ø 60 cm gold (ext. black) / steel spoon				3x3,9W	1260					
SMSI8BG / Ø 80 cm gold (ext. black) / steel spoon	-	constant voltage 24V	LED board	11,7W	1200	2700	80	F	constant voltage driver not included – available on request	-
SMSI12BG / Ø 120 cm gold (ext. black) / steel spoon				4x3,9W 15,6W	1680				request	

Silver and copper finish available on request.

Ø 60 cm: hole Ø 52 cm / max depth 15 cm Ø 80 cm: hole Ø 69 cm / max depth 20 cm Ø 120 cm: hole Ø 104 cm / max depth 30 cm

p. 223



Stchu-Moon R / recessed lamp for plasterboard ceiling	voltage	source	type	watt	lumen	К	CRI	en. class	driver/transformer	dimming
SMI14S / Ø 14 cm silver (bulb not included)										
SMI14G / Ø 14 cm gold (bulb not included)	-	mains voltage	GU10 bulb not included	-	-	-	-	-	-	-
SMI14C / Ø 14 cm copper (bulb not included)										
LS4 / LED bulb	230V	mains voltage LED	GU10 bulb	5,5W	375	3000	>90	G	-	IGBT/Triac*

installation hole Ø 13 cm / depth 15 cm plasterboard thickness max 1,25 cm

p. 225



Pepita 102 / recessed lamp for plasterboard ceiling/wall	voltage	source	type	watt	lumen	К	CRI	en. class	driver/transformer	dimming
P102 / white / gold	-	constant voltage	LED board	1x1,7W	172	2700	>90	F	not included available on request	-

internal Ø 9,7 cm / external Ø 11 cm depth 5,5 cm / installation hole Ø 10,2 cm max plasterboard thickness 1,25 cm

p. 226



Pepita 65 / recessed lamp for plasterboard ceiling	voltage	source	type	watt	lumen	K	CRI	en. class	driver/transformer	dimming
P65 / white / gold / transparent cover	-	constant voltage 24V LED	LED board	1x1,7W	172	2700	>90	F	not included available on request	-

internal Ø 5,9 cm / external Ø 8,9 cm depth 5,6 cm / installation hole Ø 6,5 cm max plasterboard thickness 1,25 cm

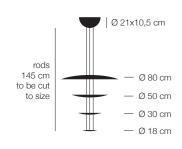




Macchina della Luce

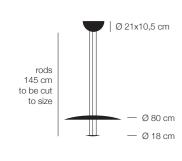
[Finishes] // Nickel coating (metal plating process) is chosen by the designer for its elegant and warm finish. To prevent any natural oxidation process, it requires regular cleaning. In alternative to nickel coating, customized finishes (i.e. chrome plating) can be provided upon request. / Untreated brass (an alloy of copper and zinc) is a very elegant finish, yellow-gold in colour, with an excellent corrosion resistance. We use it untreated, therefore it may oxidise with time. Regular cleaning helps preserving its original appearance and slow down the ageing process, which might be anyway accelerated by the weather, frequent handling or conditions of high humidity.

[Note] // The **lumen** value refers to the rated lumen output of the light source; for the lamp's output please refer to our bim files (see website). / (*) LED bulbs can be dimmed using compatible dimmers, which have been tested specifically for dimming very low loads. The manufacturers of LED bulbs are required to draw up a list of suggested dimmers for the dimming of their products, with an indication of the maximum number of bulbs dimmable with the various types of dimmers.



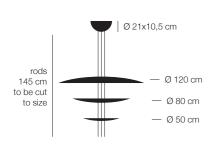
Macchina della Luce mod. A / pendant lamp	voltage	source	type	watt	lumen	K	CRI	en. class	driver/transformer	dimming
MALG / discs Ø 80-50-30-18 cm / gold / nickel base / brass rods										
MALS / discs Ø 80-50-30-18 cm / silver / nickel base / aluminium rods	230V	constant voltage 24V	LED board	7x6W 42W	4410	2700	80	F	constant voltage driver	Triac
MALC / discs Ø 80-50-30-18 cm / copper / nickel base / brass rods										
						ı				
MALG110V / discs Ø 80-50-30-18 cm / gold / nickel base / brass rods										
MALS110V / discs Ø 80-50-30-18 cm / silver / nickel base / aluminium rods	110V	constant voltage 24V	LED board	7x6W 42W	4410	2700	80	F	constant voltage driver	Triac
MALC110V / discs Ø 80-50-30-18 cm / copper / nickel base / brass rods										

weight 10 kg / rods 300 cm available on request



Macchina della Luce mod. B / pendant lamp	voltage	source	type	watt	lumen	K	CRI	en. class	driver/transformer	dimming
MBLG / discs Ø 80-18 cm / gold / nickel base / brass rods										
MBLS / discs Ø 80-18 cm / silver / nickel base / aluminium rods	230V	constant voltage 24V	LED board	2x6W 12W	1260	2700	80	F	constant voltage driver	Triac
MBLC / discs Ø 80-18 cm / copper / nickel base / brass rods										
										_
MBLG110V / discs Ø 80-18 cm / gold / nickel base / brass rods										
MBLS110V / discs Ø 80-18 cm / silver / nickel base / aluminium rods	110V	constant voltage 24V	LED board	2x6W 12W	1260	2700	80	F	constant voltage driver	Triac
MBLC110V / discs Ø 80-18 cm / copper / nickel base / brass rods										

weight 6 kg / rods 300 cm available on request

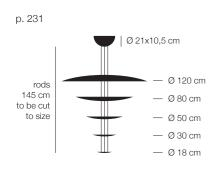


Macchina della Luce mod. C / pendant lamp	voltage	source	type	watt	lumen	К	CRI	en. class	driver/transformer	dimming
MCLG / discs Ø 120 (flying leaf)-80-50 cm / gold / nickel base / brass rods										
MCLS / discs Ø 120 (flying leaf)-80-50 cm / silver / nickel base / aluminium rods	230V	constant voltage 24V	LED board	7x6W 42W	4410	2700	80	F	constant voltage driver	Triac
MCLC / discs Ø 120 (flying leaf)-80-50 cm / copper / nickel base / brass rods										
MCLG110V / discs Ø 120 (flying leaf)-80-50 cm / gold / nickel base / brass rods										
MCLS110V / discs Ø 120 (flying leaf)-80-50 cm / silver / nickel base / aluminium rods	110V	constant voltage 24V	LED board	7x6W 42W	4410	2700	80	F	constant voltage driver	Triac
MCLC110V / discs Ø 120 (flying leaf)-80-50 cm / copper / nickel base / brass rods										

weight 13 kg / rods 300 cm available on request

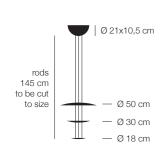






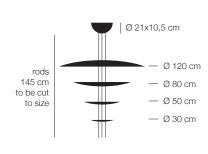
Macchina della Luce mod. D / pendant lamp	voltage	source	type	watt	lumen	K	CRI	en. class	driver/transformer	dimming
MDLG / discs Ø 120 (flying leaf)-80-50-30-18 cm / gold / nickel base / brass rods MDLS / discs Ø 120 (flying leaf)-80-50-30-18 cm / silver / nickel base / aluminium rods	230V	constant voltage 24V	LED board	10x6W 60W	6300	2700	80	F	constant voltage driver	Triac
MDLC / discs Ø 120 (flying leaf)-80-50-30-18 cm / copper / nickel base / brass rods				OOW						
MDLG110V / discs Ø 120 (flying leaf)-80-50-30-18 cm / gold / nickel base / brass rods				8x6W						
MDLS110V / discs Ø 120 (flying leaf)-80-50-30-18 cm / silver / nickel base / aluminium rods MDLC110V / discs Ø 120 (flying leaf)-80-50-30-18 cm / copper / nickel base / brass rods	110V	constant voltage 24V	LED board	48W	5040	2700	80	F	constant voltage driver	Triac

weight 16 kg / rods 300 cm available on request



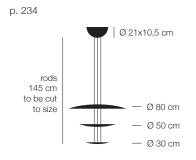
Macchina della Luce mod. E / pendant lamp	voltage	source	type	watt	lumen	K	CRI	en. class	driver/transformer	dimming
MELG / discs Ø 50-30-18 cm / gold / nickel base / brass rods										
MELS / discs Ø 50-30-18 cm / silver / nickel base / aluminium rods	230V	constant voltage 24V	LED board	4x6W 24W	2520	2700	80	F	constant voltage driver	Triac
MELC / discs Ø 50-30-18 cm / copper / nickel base / brass rods										
		T	T							
MELG110V / discs Ø 50-30-18 cm / gold / nickel base / brass rods										
MELS110V / discs Ø 50-30-18 cm / silver / nickel base / aluminium rods	110V	constant voltage 24V	LED board	4x6W 24W	2520	2700	80	F	constant voltage driver	Triac
MELC110V / discs Ø 50-30-18 cm / copper / nickel base / brass rods										

weight 6 kg / rods 300 cm available on request



Macchina della Luce mod. F / pendant lamp	voltage	source	type	watt	lumen	К	CRI	en. class	driver/transformer	dimming
MFLG / discs Ø 120 (flying leaf)-80-50-30 cm / gold / nickel base / brass rods										
MFLS / discs Ø 120 (flying leaf)-80-50-30 cm / silver / nickel base / aluminium rods	230V	constant voltage 24V	LED board	9x6W 54W	5670	2700	80	F	constant voltage driver	Triac
MFLC / discs Ø 120 (flying leaf)-80-50-30 cm / copper / nickel base / brass rods										
MFLG110V / discs Ø 120 (flying leaf)-80-50-30 cm / gold / nickel base / brass rods										
MFLS110V / discs Ø 120 (flying leaf)-80-50-30 cm / silver / nickel base / aluminium rods	110V	constant voltage 24V	LED board	8x6W 48W	5040	2700	80	F	constant voltage driver	Triac
MFLC110V / discs Ø 120 (flying leaf)-80-50-30 cm / copper / nickel base / brass rods										

weight 15 kg / rods 300 cm available on request



Macchina della Luce mod. I / pendant lamp	voltage	source	type	watt	lumen	K	CRI	en. class	driver/transformer	dimming
MILG / discs Ø 80-50-30 cm / gold / nickel base / brass rods										
MILS / discs Ø 80-50-30 cm / silver / nickel base / aluminium rods	230V	constant voltage 24V	LED board	5x6W 30W	3150	2700	80	F	constant voltage driver	Triac
MILC / discs Ø 80-50-30 cm / copper / nickel base / brass rods										
		I								
MILG110V / discs Ø 80-50-30 cm / gold / nickel base / brass rods										
MILS110V / discs Ø 80-50-30 cm / silver / nickel base / aluminium rods	110V	constant voltage 24V	LED board	5x6W 30W	3150	2700	80	F	constant voltage driver	Triac
MILC110V / discs Ø 80-50-30 cm / copper / nickel base / brass rods										

weight 8 kg / rods 300 cm available on request



Luci d'Oro

[Finishes] // Nickel coating (metal plating process) is chosen by the designer for its elegant and warm finish. To prevent any natural oxidation process, it requires regular cleaning. In alternative to nickel coating, customized finishes (i.e. chrome plating) can be provided upon request. / Untreated brass (an alloy of copper and zinc) is a very elegant finish, yellow-gold in colour, with an excellent corrosion resistance. We use it untreated, therefore it may oxidise with time. Regular cleaning helps preserving its original appearance and slow down the ageing process, which might be anyway accelerated by the weather, frequent handling or conditions of high humidity. / Rough iron (untreated metal) is chosen by the designer specifically because of its uniqueness and its natural ageing property. The appearance of any uneven rust patches does not constitute a defect, since it is a typical sign of the ageing process, which might be considerably accelerated in conditions of high humidity or direct exposure to outdoor weathering.

[Note] // The **lumen** value refers to the rated lumen output of the light source; for the lamp's output please refer to our bim files (see website). / (*) LED bulbs can be dimmed using compatible dimmers, which have been tested specifically for dimming very low loads. The manufacturers of LED bulbs are required to draw up a list of suggested dimmers for the dimming of their products, with an indication of the maximum number of bulbs dimmable with the various types of dimmer. / (**) Our LEDs can be dimmed by using compatible dimmers tested specifically to dim very low loads. We suggest checking the minimum load of the dimmer before installation.

p. 239



Malagola / mod. 27 / pendant lamp	voltage	source	type	watt	lumen	K	CRI	en. class	driver/transformer	dimming
ML27LG / gold / black base and cable	110-240V	constant current LED 210 mA	COB LED	1x2W	300	2700	>80	F	constant current driver	NO
ML27LS / silver / black base and cable										
ML27LC / copper / black base and cable										

weight 0,9 kg

p. 239



Malagola / mod. 55 / pendant lamp	voltage	source	type	watt	lumen	К	CRI	en. class	driver/transformer	dimming
ML55LG / gold / black-cloth cable / black base	110V (bulb not supplied)-230V	mains voltage LED	E27 bulb silver crowned	1x7W	600	2700	>80	F	-	
ML55LS / silver / black-cloth cable / black base										IGBT/Triac*
ML55LC / copper / black-cloth cable / black base										

weight 1,7 kg

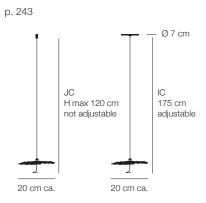
p. 239



Malagola / mod. 110 / pendant lamp	voltage	source	type	watt	lumen	K	CRI	en. class	driver/transformer	dimming
ML110LG / gold / black-cloth cable / black base										
ML110LS / silver / black-cloth cable / black base	110V (bulbs not supplied)-230V	mains voltage LED	E27 bulb silver crowned	3x7W 21W	1800	2700	>80	F	-	IGBT/Triac*
ML110LC / copper / black-cloth cable / black base										

weight 4,5 kg

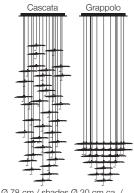




Gold Moon / mod. JC/IC / recessed pendant lamp for plasterboard ceiling	voltage	source	type	watt	lumen	К	CRI	en. class	driver/transformer	dimming
GMJCLVO / mod. JC / nickel jack connection / black wire / black/gold wrap shade / copper curl		constant voltage	LED board	1x1.1W	63	2700	>80	0	not included	
GMICLVO / mod. IC / nickel plate with tensioner / black wire / black/gold wrap shade / copper curl	-	24V LED	LED board	121,100	03	2700	>60	G	available on request	-

installation hole mod. JC Ø 1,25 cm installation hole mod. IC Ø 5,5 cm max plasterboard thickness 1,25 cm

p.	244	



_		
-		
-		

	-	1
base Ø 78 d	m / shades	Ø 20 cm ca. /
H max 300	cm not adjus	stable

Gold Moon Chandelier / pendant lamp	voltage	source	type	watt	lumen	K	CRI	en. class	driver/transformer	dimming
Cascata										
CGM20CLVO / satin steel base / 20x black/gold wrap shades / copper curls / nickel jack / black wires				20x1,1W 22W	1260					
CGM25CLVO / satin steel base / 25x black/gold wrap shades / copper curls / nickel jack / black wires	110V or 230V	constant voltage 24V LED	LED board	25x1,1W 27,5W	1575	2700	90	G	constant voltage driver	IGBT/Triac**
CGM35CLVO / satin steel base / 35x black/gold wrap shades / copper curls / nickel jack / black wires				35x1,1W 37,5W	2205					
Grappolo										
CGM20CLVOG / satin steel base / 20x black/gold wrap shades / copper curls / nickel jack / black wires				20x1,1W 22W	1260					
CGM25CLVOG / satin steel base / 25x black/gold wrap shades / copper curls / nickel jack / black wires	110V or 230V	constant voltage 24V LED	LED board	25x1,1W 27,5W	1575	2700	90	G	constant voltage driver	IGBT/Triac**
CGM35CLVOG / satin steel base / 35x black/gold wrap shades / copper curls / nickel jack / black wires				35x1,1W 38,5W	2205					

voltage

110V or 230V

110V or 230V

source

constant voltage 24V LED

constant voltage 24V LED

type

LED board

LED board

watt

20x1,1W 22W

25x1,1W 27,5W

35x1,1W 38,5W

20x1,1W 22W

25x1,1W 27,5W

35x1,1W 38,5W

lumen

1260

1575

2205

1260

1575

2205

2700

2700

CRI

90

90

en. class

G

G

driver/transformer

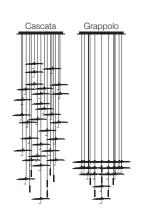
constant voltage

constant voltage driver

dimming

IGBT/Triac**

IGBT/Triac**



base Ø 78 cm / shades Ø 20 cm ca. / H max 300 cm not adjustable

Gold Moon Chandelier with Spot Light / pendant lamp)
Cascata	

Further base dimensions and finish (ie. white/silver - black/silver shades) available.

CGMSPL20CLVO / satin steel base / 17x GM / 3x SPL / copper curls / nickel jack / black wires CGMSPL25CLVO / satin steel base / 22x GM / 3x SPL / copper curls / nickel jack / black wires CGMSPL35CLVO / satin steel base / 29x GM / 6x SPL / copper curls / nickel jack / black wires Grappolo ${\it CGMSPL20CLVOG\,/\,satin\,steel\,base\,/\,17x\,GM\,/\,3x\,SPL\,/\,copper\,curls\,/\,nickel\,jack\,/\,black\,wires}$ CGMSPL25CLVOG / satin steel base / 22x GM / 3x SPL / copper curls / nickel jack / black wires CGMSPL35CLVOG / satin steel base / 29x GM / 6x SPL / copper curls / nickel jack / black wires

GM= black/gold shades Ø 20 cm / SPL= black/brass Spot Light Further base dimensions and finish (ie. white/silver - black/silver shades) available.

p. 252



n	
	Ø 60 cm

Disco / ceiling lamp	voltage	source	type	watt	lumen	К	CRI	en. class	driver/transformer	dimming
DSCLG / gold / polished aluminium and nickel details										
DSCLS / silver / polished aluminium and nickel details	230V (available 110V DALI dimmable)	constant current LED 450 mA	COB LED	1x15W	2187	2700	85		constant current driver	Triac
DSCLC / copper / polished aluminium and nickel details			COBILED	Weixi	2187	2700				mac
DSCLW / white / polished aluminium and nickel details										

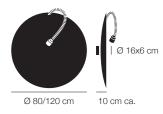


p. 253



Luna / wall lamp	voltage	source	type	watt	lumen	K	CRI	en. class	driver/transformer	dimming
LNW30G / gold / copper stick / brass flex										
LNW30S / silver / copper stick / brass flex	110V or 230V	constant current LED 350 mA	interch. LED	2x1W 2W	298	2700	85	D	constant current driver	NO
LNW30C / copper / copper stick / brass flex										

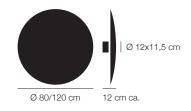
p. 254



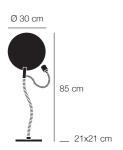
Luna Piena / ceiling or wall lamp	voltage	source	type	watt	lumen	К	CRI	en. class	driver/transformer	dimming
LP80LG / Luna Piena 80 / gold flying leaf (exterior grey matt) / brass flex / white base	230V (110V available on	low voltage LED 12V							constant voltage driver	
LP80LS / Luna Piena 80 / silver flying leaf (exterior grey matt) / nickel flex / white base			GU5.3		630	3000				
LP80LC / Luna Piena 80 / copper flying leaf (exterior grey matt) / brass flex / white base				1x7.5W			90	F		IGBT/Triac
LP120LG / Luna Piena 120 / gold flying leaf (exterior grey matt) / brass flex / white base	request)		G03.3	127,500	030		90	'		IGD1/IIIaC
LP120LS / Luna Piena 120 / silver flying leaf (exterior grey matt) / nickel flex / white base										
LP120LC / Luna Piena 120 / copper flying leaf (exterior grey matt) / brass flex / white base										

H recommended distance from lamp to disc 25 cm ca Ø 80: flex Ø 1,3x50 cm Ø 120: flex Ø 1,5x80 cm

p. 257



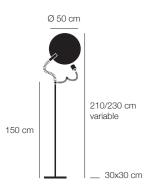
Francesca / wall lamp	voltage	source	type	watt	lumen	K	CRI	en. class	driver/transformer	dimming
FR8230LWG / Francesca 80 / white/gold back side / white base										
FR8230LG / Francesca 80 / gold / gold base	110V (bulbs not		E27 LED bulb					_		
FR8230LS / Francesca 80 / silver / silver base									-	IGBT/Triac*
FR8230LC / Francesca 80 / copper / copper base		mains voltage LED		8x8W	7200	2700	>80			
FR12230LWG / Francesca 120 / white/gold back side / white base	supplied)-230V	mains voltage LED	E27 LED DUID	64W	7200	2700	>00			
FR12230LG / Francesca 120 / gold / gold base										
FR12230LS / Francesca 120 / silver / silver base										
FR12230LC / Francesca 120 / copper / copper base										



Luce d'Oro / table lamp	voltage	source	type	watt	lumen	К	CRI	en. class	driver/transformer	dimmer
LOLG / gold / brass flex / rough iron base / black switch and cable										NO
LOLS / silver / nickel flex / rough iron base / black switch and cable	110-240V	low voltage LED 12V	GU4 bulb	1x3,5W	200	2700	80	G	constant voltage plug driver	NO on/off switch included
LOLC / copper / brass flex / rough iron base / black switch and cable										Included



p. 261



Luce d'Oro / standing lamp	voltage	source	type	watt	lumen	K	CRI	en. class	driver/transformer	dimming
LOFLG / gold / brass flex / rough iron base and structure / black cable and dimmer										
LOFLS / silver / nickel flex / rough iron base and structure / black cable and dimmer	110-240V	low voltage LED 12V	GU5.3 bulb	1x7,5W	630	3000	90	F	constant voltage plug driver	push included (memory last step)
LOFLC / copper / brass flex / rough iron base and structure / black cable and dimmer										

p. 262



Luna / table candle holder	voltage	source	type	watt	lumen	K	CRI	en. class	driver/transformer	dimming
LNG / gold / rough iron base										
LNS / silver / rough iron base	-	candle (included)	-	-	-	-	-	=	=	-
LNC / copper / rough iron base										

p. 263



Gemma / table candle holder	voltage	source	type	watt	lumen	K	CRI	en. class	driver/transformer	dimmer
GMG / gold / rough iron structure										
GMS / disc silver / rough iron structure	-	candle (included)	-	-	-	-	-	-	-	-
GMC / copper / rough iron structure										



Colonna / standing lamp	voltage	source	type	watt	lumen	K	CRI	en. class	driver/transformer	dimmer
CNLG / gold interior (flying leaf) / rough iron coloumn / black dimmer										
CNLS / silver interior (flying leaf) / rough iron coloumn / black dimmer	110V (bulb not supplied)-240V	mains voltage LED	E27 bulb	1x18W	1800	2700	>80	F	-	included (memory last step)
CNLC / copper interior (flying leaf) / rough iron coloumn / black dimmer										





Turciù

[Finishes] // Nickel coating (metal plating process) is chosen by the designer for its elegant and warm finish. To prevent any natural oxidation process, it requires regular cleaning. In alternative to nickel coating, customized finishes (i.e. chrome plating) can be provided upon request. / Untreated brass (an alloy of copper and zinc) is a very elegant finish, yellow-gold in colour, with an excellent corrosion resistance. We use it untreated, therefore it may oxidise with time. Regular cleaning helps preserving its original appearance and slow down the ageing process, which might be anyway accelerated by the weather, frequent handling or conditions of high humidity. / Rough iron (untreated metal) is chosen by the designer specifically because of its uniqueness and its natural ageing property. The appearance of any uneven rust patches does not constitute a defect, since it is a typical sign of the ageing process, which might be considerably accelerated in conditions of high humidity or direct exposure to outdoor weathering.

[Note] // The lumen value refers to the rated lumen output of the light source; for the lamp's output please refer to our bim files (see website). / (*) LED bulbs can be dimmed using compatible dimmers, which have been tested specifically for dimming very low loads. The manufacturers of LED bulbs are required to draw up a list of suggested dimmers for the dimming of their products, with an indication of the maximum number of bulbs dimmable with the various types of dimmer.


p. 269



Turciù / 36 flex / ceiling/pendant lamp	voltage	source	type	watt	lumen	K	CRI	en. class	driver/transformer	dimming	
TRS36LNC / nickel flex (nickel lampholder) / satin nickel base	110V (bulbs not	maina valtaga I FD	E14 bulb	36x3,4W	13680	2700	>80	_		IGBT/Triac*	
TRS36LBR / brass flex (nickel lampholder) / satin nickel base	110V (bulbs not supplied)-230V	mains voltage LED	E14 DUID	122,4W	13080	2/00	>80	E	-	IGB1/Inac"	

flex Ø 0,85 cm: 7x75 cm / 10x100 cm / 9x125 cm / 10x150 cm weight 20 kg

p. 269



Turciù / 21 flex / ceiling/pendant lamp	voltage	source	type	watt	lumen	K	CRI	en. class	driver/transformer	dimming
TRS21LNC / nickel flex (nickel lampholder) / satin nickel base	110V (bulbs not	mains voltage LED	E14 bulb	21x3,4W	7980	2700	>80	_		IGBT/Triac*
TRS21LBR / brass flex (nickel lampholder) / satin nickel base	supplied)-230V	mains voltage LED	L1↔ DUID	71,4W	1 960	2100	>00		-	IGD1/IIIdC

flex Ø 0,85 cm: 5x100 cm / 16x150 cm weight 11 kg

p. 269



90/160 cm variable

Turciù / 16 flex / ceiling/pendant lamp	voltage	source	type	watt	lumen	K	CRI	en. class	driver/transformer	dimming
TRS16LNC / nickel flex (nickel lampholder) / satin nickel base	110V (bulbs not	mains voltage LED	E14 bulb	16x3,4W	6080	2700	>80	_		IGBT/Triac*
TRS16LBR / brass flex (nickel lampholder) / satin nickel base	supplied)-230V	mains voitage LED	E14 buib	54,4W	0000	2700	>00		-	IGB1/IIIaC

flex Ø 0,85 cm: 16x150 cm weight 9 kg







Turciù / 9 flex / ceiling/pendant lamp	voltage	source	type	watt	lumen	K	CRI	en. class	driver/transformer	dimming	
TRS9LNC / nickel flex (nickel lampholder) / satin nickel base	110V (bulbs not	mains voltage LED	E14 bulls	9x3,4W	3420	2700	>80	_		IGBT/Triac*	
TRS9LBR / brass flex (nickel lampholder) / satin nickel base	supplied)-230V	mains voltage LED	E14 bulb	30,6W	3420	2700	>80		-	IGB1/Triac	

flex Ø 0,85 cm: 9x150 cm weight 5 kg

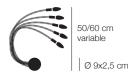
p. 270



Turciù / 9 flex / wall lamp	voltage	source	type	watt	lumen	K	CRI	en. class	driver/transformer	dimming
TR9LNC / nickel flex (nickel lampholder) / satin nickel base	110V (bulbs not	maina valtana LED	E14 buille	9x3,4W	0.400	0700	- 00	_		IGBT/Triac*
TR9LBR / brass flex (nickel lampholder) / satin nickel base	supplied)-230V	mains voltage LED	E14 bulb	30,6W	3420	2700	>80	E	-	IGB1/Iriac"

flex Ø 0,85 cm: 9x75 cm

p. 271



Turciù / 5 flex / wall lamp	voltage	source	type	watt	lumen	K	CRI	en. class	driver/transformer	dimming
TR5LNC / nickel flex (nickel lampholder) / nickel base	110V (bulbs not	mains voltage LED	E14 bulb	5x3,4W	1900	2700	>80	_		IGBT/Triac*
TR5LBR / brass flex (nickel lampholder) / nickel base	supplied)-230V	mains voitage LED	L 14 DUID	17W	1900	2700	700		_	IGD1/ Mac

flex Ø 0,85 cm: 5x75 cm

p. 272



Turciù / 3/2 flex / wall lamp	voltage	source	type	watt	lumen	К	CRI	en. class	driver/transformer	dimming	
TR3LNC / Turciù 3 / nickel flex (nickel lampholder) / nickel base	110V (bulbs not	mains voltage LED	E14 bulb	3x3,4W	1140	2700	>80	_		IGBT/Triac*	
TR3LBR / Turciù 3 / brass flex (nickel lampholder) / nickel base	supplied)-230V	mains voltage LED	E14 Duib	10,2W	1140	2700	>60		-	IGD1/IIIaC	

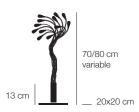


TR2LNC / Turciù 2 /nickel flex (nickel lampholder) / nickel base	110V (bulbs not	mains voltage LED	E14 bulb	2x3,4W	760	2700	>80	E		IGBT/Triac*
TR2LBR / Turciù 2 / brass flex (nickel lampholder) / nickel base	supplied)-230V	mains voitage LED	E14 Duib	6,8W	760	2700	>00	E	-	IGB1/IIIaC

flex Ø 1,3 cm: 3/2x50 cm on request available with flex Ø 0,85 cm



p. 275



Bonsai / table lamp	voltage	source	type	watt	lumen	K	CRI	en. class	driver/transformer	dimmer
BNLBR / LED / brass flex (nickel lampholder) / iron base / black cable and dimmer	230V (110V available on request / bulbs not supplied)	mains voltage LED	E14 bulb	12x2,7W 32,4W	1800	2700	>80	G	-	included

flex Ø 0,6 cm: 12x60 cm

p. 278

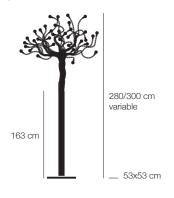


180/200 cm variable

Sottovento / standing lamp	voltage	source	type	watt	lumen	K	CRI	en. class	driver/transformer	dimmer	
SVLNC / nickel flex (nickel lampholder) / iron structure / black cable and dimmer	230V (110V available on	maina valtaga I FD	E14 bulb	15x3,4W	5700	2700	>80	_		included	
SVLBR / brass flex (nickel lampholder) / iron structure / black cable and dimmer	request / bulbs not supplied)	mains voltage LED	E14 DUID	51W	5700	2700	>80		-	included	

base 40x40 cm / flex Ø 1,2: 15x150 cm

p. 279



Albero della Luce / standing lamp	voltage	source	type	watt	lumen	К	CRI	en. class	driver/transformer	dimming
ALLBR / brass flex (nickel lampholder) / iron structure / black cable	230V (110V available on request / bulbs not	mains voltage LED	E14 bulb	36x4W 144W	14400	2700	80	F	-	wireless (remote control included)

flex Ø 0,85 cm: 36x150 cm





CicloItalia

[Finishes] // Untreated brass (an alloy of copper and zinc) is a very elegant finish, yellow-gold in colour, with an excellent corrosion resistance. We use it untreated, therefore it may oxidise with time. Regular cleaning helps preserving its original appearance and slow down the ageing process, which might be anyway accelerated by the weather, frequent handling or conditions of high humidity.

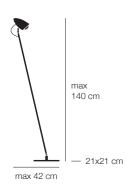
[Note] // The **lumen** value refers to the rated lumen output of the light source; for the lamp's output please refer to our bim files (see website). / (*) LED bulbs can be dimmed using compatible dimmers, which have been tested specifically for dimming very low loads. The manufacturers of LED bulbs are required to draw up a list of suggested dimmers for the dimming of their products, with an indication of the maximum number of bulbs dimmable with the various types of dimmer. / (**) The plug driver 110-240V is supplied with the electrical plug suitable for the market of reference only. Please specify in stage of order if the destination of the product differs from your standard.

p. 282



CicloItalia / table lamp	voltage	source	type	watt	lumen	K	CRI	en. class	driver/transformer	dimming
CIBR / brass base and structure / black dimmer / black wire	110-240V	constant current LED 500 mA	COB LED	1x5W	569	2700	>80	F	constant current plug driver**	push included (memory last step)

n. 285



CicloItalia / standing lamp	voltage	source	type	watt	lumen	K	CRI	en. class	driver/transformer	dimming
CIFBR / black base / brass structure / black wire	230V	constant current	COB LED	1x5W	569	2700	>80	E	constant current plug driver (EU plug only)	touch included (memory 100%)
CIFBRM / black base / brass structure / black dimmer and wire	110-240V	LED 350 mA	COB LED	VVCXI	309	2700	/00		constant current plug driver**	push included (memory last step)

p. 286



CicloItalia / ceiling/pendant lamp with flex	voltage	source	type	watt	lumen	K	CRI	en. class	driver/transformer	dimming
CIC6B / black base and spotlights / brass flex and details / glass lens	230V (110V available	low voltage	GU 5.3 bulb	6x7,5W	3780	2000	90	_	constant valtage driver	Triac*
CIC6W / white base and spotlights / brass flex and details / glass lens	on request)	LED 12V	GO 5.3 DUID	45W	3760	3000	90		constant voltage driver	Mac

flex: 5x Ø1,3x50 cm; 1x Ø1,2x100 cm



p. 291



CicloItalia / wall lamp with flex	voltage	source	type	watt	lumen	K	CRI	en. class	driver/transformer	dimming
CIW1B / black base and spotlight / brass flex and details / glass lens / with on/off	230V (110V available	low voltage	GU 5.3 bulb	1v7 EW/	630	3000	90	E	constant valtage driver	NO
CIW1W / white base and spotlight / brass flex and details / glass lens / with on/off	on request)	LED 12V	GO 5.3 DUID	VVC, 1XI	030	3000	90		constant voltage driver	on/off switch

base: 17x5x4 cm ca.

p. 293



CicloItalia / wall lamp with flex	voltage	source	type	watt	lumen	К	CRI	en. class	driver/transformer	dimming
CIW2B / black base and spotlights / brass flex and details / glass lens	230V	low voltage	CLLE 2 bulb	2x7,5W	1260	2000	00	E	constant voltage driver	Trico*
CIW2W / white base and spotlights / brass flex and details / glass lens	(110V available on request)	LED 12V	GU 5.3 bulb	15W	1260	3000	90		constant voltage driver	Triac*

base: 17x5x4 cm ca.



CicloItalia / standing lamp with flex	voltage	source	type	watt	lumen	K	CRI	en. class	driver/transformer	dimming	
CIF3BM / black rod/base/spotlights / brass flex and details / glass lens	110-240V	low voltage	GU 5.3 bulb	3x7,5W	1890	3000	90	_	constant voltage	push included	
CIE3WM / white rod/hase/snotlights / brass flex and details / glass lens	110-2400	LED 12V	GO 3.3 buib	22,5W	1050	3000	90	'	plug driver**	(memory last step)	



Oggetti Senza Tempo

[Finishes] // Nickel coating (metal plating process) is chosen by the designer for its elegant and warm finish. To prevent any natural oxidation process, it requires regular cleaning. In alternative to nickel coating, customized finishes (i.e. chrome plating) can be provided upon request. / Untreated brass (an alloy of copper and zinc) is a very elegant finish, yellow-gold in colour, with an excellent corrosion resistance. We use it untreated, therefore it may oxidise with time. Regular cleaning helps preserving its original appearance and slow down the ageing process, which might be anyway accelerated by the weather, frequent handling or conditions of high humidity. / Copper is a very malleable and ductile metal, chosen for its high thermal and electrical conductivity, as well as for its typical reddish-orange colour. We use it untreated, therefore it may oxidise with time, forming a green patina. Regular cleaning helps preserving its original appearance and slow down the ageing process, which might be anyway accelerated by the weather, frequent handling or conditions of high humidity.

[Note] // The lumen value refers to the rated lumen output of the light source; for the lamp's output please refer to our bim files (see website). / (*) LED bulbs can be dimmed using compatible dimmers, which have been tested specifically for dimming very low loads. The manufacturers of LED bulbs are required to draw up a list of suggested dimmers for the dimming of their products, with an indication of the maximum number of bulbs dimmable with the various types of dimmer. / (**) The plug driver 110-240V is supplied with the electrical plug suitable for the market of reference only. Please specify in stage of order if the destination of the product differs from your standard. / (***) Our LEDs can be dimmed by using compatible dimmers tested specifically to dim very low loads. We suggest checking the minimum load of the dimmer before installation. / (****) 230V version available with not interchangeable EU plug only - memory 100%.

p. 299

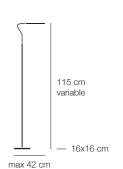


Miracolo / table candle holder	voltage	source	type	watt	lumen	K	CRI	en. class	driver/transformer	dimming
MRBR / brass flex and details	-	candle (included)	-	-	-	-	-	-	-	-

p. 301



Lola / table lamp	voltage	source	type	watt	lumen	K	CRI	en. class	driver/transformer	dimming
LBR / brass structure / copper stick / black wire / black dimmer	110-240V	constant current LED 350 mA	LED board	3x1W 3W	447	2700	85	D	constant current plug driver**	push included (memory last step)



Lola / standing lamp	voltage	source	type	watt	lumen	К	CRI	en. class	driver/transformer	dimming
LFBR / brass structure / copper stick / black wire	230V	constant current	I ED boord	3x1W	447	2700	0.5	D	constant current plug driver (EU plug only)	touch included (memory 100%)
LFBRM / brass structure / copper stick / black dimmer and wire	110-240V	LED 350 mA	LED board	3W	447	2700	65		constant current plug driver**	push included (memory last step)



p. 304



Luce che dipinge / wall lamp CRI driver/transformer dimming voltage lumen en. class source type watt 230V (110V available on request) low voltage LED 12Vdc LD5L / white canvas / black pipe / black wrap screen G4 bulb 1x0,8W 69 2700 80 G constant voltage driver NO

50x50 cm

p. 307




Nike / table lamp	voltage	source	type	watt	lumen	К	CRI	en. class	driver/transformer	dimming
NKL / white ceramic chalk statue / nickel flex / glass lens / blue wire / black dimmer	110-240V****	constant current LED 350 mA	LED board	1x1W	149	2700	85	D	constant current plug driver***/****	push included (memory last step)

p. 308



Herem / USB table lamp	voltage	source	type	watt	lumen	К	CRI	en. class	driver/transformer	dimming
HRT / brass flex and shade	110-240V	constant voltage LED 5V	LED board	1x2,8W	300	2700	>90	D	USB plug driver 5V (EU or UK plug only)	included touch-less



Shadow / standing lamp with net	voltage	source	type	watt	lumen	K	CRI	en. class	driver/transformer	dimming
SW / black structure / brass net / black wire and dimmer	110-240V	constant current LED 350 mA	LED board	1x1W	149	2700	85	D	constant current plug driver**	push included (memory last step)



p. 313



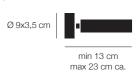
EC~301 / wall or ceiling lamp	voltage	source	type	watt	lumen	K	CRI	en. class	driver/transformer	dimming
EC301JB / black structure and base / brass joint and lens holder / glass lens	230V - (110V available on	constant current	COB LED	1x5W	569	2700	>80	Е	constant ourront driver	IGBT/Triac***
EC301JW / white structure and base / brass joint and lens holder / glass lens	request)	LED 500 mA	COB LED	5W	369	2700	>60	F	Constant current driver	IGB1/ Mac

p. 314

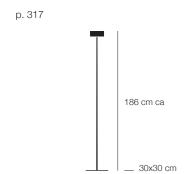


U_{\cdot} / wall lamp with flex	voltage	source	type	watt	lumen	K	CRI	en. class	driver/transformer	dimming
UWFB / black base and shade / brass flex	230V (110V available on	constant current	COB LED	1x15W	2200	2700	>80	D	constant current driver	Triac***
UWFW / white base and shade / brass flex	request)	LED 450 mA	COBILED	IXIOVV	2200	2700	>60		Constant current univer	IIIdC

base:16x3x6 cm



U. / wall lamp	voltage	source	type	watt	lumen	К	CRI	en. class	driver/transformer	dimming
UWJB / black base and shade / brass joint	230V - (110V available on	constant current	COB LED	1x9W	1324	2700	~ 80	_	constant current driver	IGBT/Triac***
UWJW / white base and shade / brass joint	request)	LED 270 mA	COBILED	IX9VV	1324	2700	>80		Constant current univer	IGB1/ Mac



U. / standing lamp	voltage	source	type	watt	lumen	К	CRI	en. class	driver/transformer	dimming
UFUB / black rod/base/shade (internally gold) / steel silhouette with magnet	110-240V	constant current	COB LED	1x17W	2500	2700	>80	D	constant current	push included
UFUW / white rod/base/shade (internally gold) / steel silhouette with magnet	110-2400	LED 500 mA	COBILED	IXI7VV	2300	2700	>60		plug driver**	(memory last step)

15

p. 319

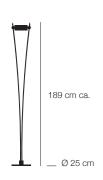


U_{\cdot} / standing lamp with flex	voltage	source	type	watt	lumen	К	CRI	en. class	driver/transformer	dimming
UFFB / black base and shade / brass flex	- 110-240V	constant current	COB LED	1x15W	2200	2700	>80	D	constant current	push included
UFFW / white base and shade / brass flex	110-240V	LED 450 mA	COBILED	IXIOVV	2200	2100	>80		plug driver**	(memory last step)

p. 320



Vi. / wall lamp	voltage	source	type	watt	lumen	K	CRI	en. class	driver/transformer	dimming
VIWB / black structure and shade / brass details	230V	constant current	CODIED	1x15W	0000	0700	- 00		constant current driver	Triac***
VIWW / white structure and shade / brass details	on request)	LED 450 mA	COB LED	IXIOW	2200	2700	>80		constant current driver	mac



Vi. / standing lamp	voltage	source	type	watt	lumen	К	CRI	en. class	driver/transformer	dimming	
VIFB / black structure and shade / brass details	110 040\/	constant current	COB LED	1x15W	2200	2700	>80		constant current	push included	
VIFW / white structure and shade / brass details	110-240V	LED 450 mA	COBILED	IXIOVV	2200	2700	>00		plug driver**	(memory last step)	

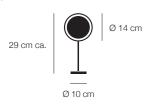


Other Smiths

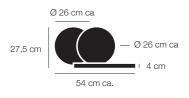
[Finishes] // Untreated brass (an alloy of copper and zinc) is a very elegant finish, yellow-gold in colour, with an excellent corrosion resistance. We use it untreated, therefore it may oxidise with time. Regular cleaning helps preserving its original appearance and slow down the ageing process, which might be anyway accelerated by the weather, frequent handling or conditions of high humidity.

[Note] // The lumen value refers to the rated lumen output of the light source; for the lamp's output please refer to our bim files (see website). / (*) The plug driver 110-240V is supplied with the electrical plug suitable for the market of reference only. Please specify in stage of order if the destination of the product differs from your standard.

p. 325



Talismano / table lamp	voltage	source	type	watt	lumen	K	CRI	en. class	driver/transformer	dimming
TLST / brass/iridescent glass / black dimmer and wire	110-240V	constant voltage 24V LED	LED flexible board	6W	2187	2700	>80	D	constant voltage plug driver*	push included (memory last step)



Alchemie / table lamp	voltage	source	type	watt	lumen	К	CRI	en. class	driver/transformer	dimming	
AHT / brass disc / alabaster diffuser / Medea limestone base	110-240V	constant voltage 24V LED	LED strip	12W	1300	3000	90	G	constant voltage plug driver*	push included	






Medousê (outdoor)

[Finishes] // Untreated brass (an alloy of copper and zinc) is a very elegant finish, yellow-gold in colour, with an excellent corrosion resistance. We use it untreated, therefore it may oxidise with time. Regular cleaning helps preserving its original appearance and slow down the ageing process, which might be anyway accelerated by the weather, frequent handling or conditions of high humidity.

[Note] // The lumen value refers to the rated lumen output of the light source; for the lamp's output please refer to our bim files (see website). / (*) Mains voltage LED modules and COB LED are dimmable using IGBT (trailing edge) dimmers designed specifically for LED sources. Their dimming is extremely delicate: incompatible dimmers may cause irreparable damage to the LED. Some dimmers on the market have a NO button (Normally Open) or are specific connector socket-mounted or recessed. They are generally inserted into junction boxes; their limited thickness facilitates the installer's task and makes the dimmer fit for installation even in shallow boxes. Dimmers with an integrated radio dimmer for both manual (NO button) and wireless control are also available. It is important to note that during adjustment the dimming appears less precise, with some flickering. Furthermore some types of dimmer, even if they have been recommended by the manufacturers themselves, have visible flickering (almost essentially down to a minimum) depending on the mains and on the type of interference present. The problem can be solved by increasing the minimum value setting of the potentiometer on the dimmer. / (***) IP specifics: LED module IP64; IP average rate of the lamp 44. / (***) The LED modules provided for Medousê F and W have a starting temperature of 2.700K, as indicated in the manufacturer's datasheets. For their outdoor use, a protective resin is applied, which increases the temperature by 500K (CCT-correlated color temperature), reaching approximately 3.200K. Currently, it is not possible to provide a color temperature different from this.

p. 339



Medousê / wall lamp	voltage	source	type	watt	lumen	K	CRI	en. class	driver/transformer	dimming
MD3P / green glass / brass rod	230V	mains voltage LED**	LED module IP64	1x17W	1650	3200***	80	A+		IGBT/Triac*
MD3PTR / transparent glass / brass rod	(110V)	(mains voltage LED**)	(LED module IP64)	(1x14W)	(1540)	(3200***)	(80)	(A+)	-	(IGBT/Triac*)

p. 340



Medousê / floor lamp	voltage	source	type	watt	lumen	K	CRI	en. class	driver/transformer	dimming
MD3 / Ø 30 cm / green glass / aluminium details / plug cable not included										
MD3TR / Ø 30 cm / transparent glass / aluminium details / plug cable not included	230V	mains voltage LED**	LED module IP64	1x25W	2875	3200***	80	E		IGBT/Triac*
MD5 / Ø 50 cm / green glass / aluminium details / plug cable not included	(110V)	(mains voltage LED**)	(LED module IP64)	(1x29W)	(2900)	(3200***)	(80)	(E)	-	(IGBT/Triac*)
MD5TR / Ø 50 cm / transparent glass / aluminium details / plug cable not included										

weight: Ø 30 cm 15 kg / Ø 50 cm 31 kg



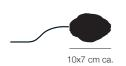
More (outdoor)

[Finishes] // Zinc plated steel is the material of the stems of the More collection. They are suitable for outdoor installation, but they are not immersion proof. / Untreated brass (an alloy of copper and zinc) is a very elegant finish, yellow-gold in colour, with an excellent corrosion resistance. We use it untreated, therefore it may oxidise with time. Regular cleaning helps preserving its original appearance and slow down the ageing process, which might be anyway accelerated by the weather, frequent handling or conditions of high humidity.

[Cables] // (s) suspension cable. / (el) electrical cable.

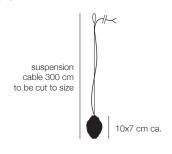
[Note] // The lumen value refers to the rated lumen output of the light source; for the lamp's output please refer to our bim files (see website). / (*) IP specifics: lampholder IP65 (not protected against immersion); wires IP68.

p. 345



More / floor lamp / driver and accessories not incl. (see pages 110-115)	voltage	source	type	watt	lumen	К	CRI	en. class	driver/transformer	dimming
MR0 / transparent glass / grey-transparent cable 300 cm										
MR0A / amber glass / grey-transparent cable 300 cm	-	low voltage LED 12Vdc	G4 bulb (IP65 lampholder)*	1x0,8W	69	2700	80	G	not included available on request	=
MROGR / green glass / grey-transparent cable 300 cm										

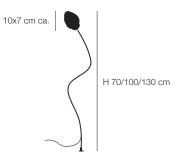
p. 346



More / pendant lamp / driver and accessories not incl. (see pages 110-115)	voltage	source	type	watt	lumen	K	CRI	en. class	driver/transformer	dimming
MRS / transparent glass / steel cable ^(s) / grey-transparent cable ^(e)										
MRSA / amber glass / steel cable ^(s) / grey-transparent cable ^(e)	-	low voltage LED 12Vdc	G4 bulb (IP65 lampholder)*	1x0,8W	69	2700	80	G	not included available on request	-
MRSGR / green glass / steel cable(s) / grey-transparent cable(e)										

weight 1 kg

p. 348



$More\ /\ standing\ lamp\ /\ driver\ and\ accessories^{(1)}\ not\ incl.\ (see\ pages\ 110-115)$	voltage	source	type	watt	lumen	K	CRI	en. class	driver/transformer	dimming
MR70 / H 70 cm / steel stem / transparent glass / grey-transparent cable 210 cm										
MR70A / H 70 cm / steel stem / amber glass / grey-transparent cable 210 cm										
MR70GR / H 70 cm / steel stem / green glass / grey-transparent cable 210 cm										
MR100 / H 100 cm / steel stem / transparent glass / grey-transparent cable 170 cm										
MR100A / H 100 cm / steel stem / amber glass / grey-transparent cable 170 cm	-	low voltage LED 12Vdc	G4 bulb (IP65 lampholder)*	1x0,8W	69	2700	80	G	not included available on request	=
MR100GR / H 100 cm / steel stem / green glass / grey-transparent cable 170 cm										
MR130 / H 130 cm / steel stem / transparent glass / grey-transparent cable 150 cm										
MR130A / H 130 cm / steel stem / amber glass / grey-transparent cable 150 cm										
MR130GR / H 130 cm / steel stem / green glass / grey-transparent cable 150 cm										

(1) supporting plate (code MSMP) and/or peg (code MPT) necessary for mounting



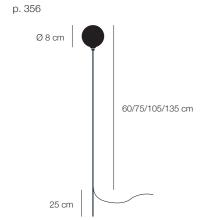
Sypha (outdoor)

[Finishes] // Stems - the stems of the Sypha collection are made of brass (Syphaduepassi) or black coloured iron (Syphasera and Syphasfera). / Untreated brass (an alloy of copper and zinc) is a very elegant finish, yellow-gold in colour, with an excellent corrosion resistance. We use it untreated, therefore it may oxidise with time. Regular cleaning helps preserving its original appearance and slow down the ageing process, which might be anyway accelerated by the weather, frequent handling or conditions of high humidity.

[Note] // The lumen value refers to the rated lumen output of the light source; for the lamp's output please refer to our bim files (see website). / (*) IP specifics: lampholder IP65 (not protected against immersion); wires and connectors IP68.

p. 353	
Ø 1,5x21 cm	
	65/80/110/140 cm

Syphasera / standing lamp / driver and accessories not incl. (see pages 110-115)	voltage	source	type	watt	lumen	K	CRI	en. class	driver/transformer	dimming
SYS65 / H 65 cm / black stem / brass details / opaline glass / grey-transparent cable 255 cm										
SYS80 / H 80 cm / black stem / brass details / opaline glass / grey-transparent cable 240 cm		low voltage	G4 bulb	1x0.8W	67	2700	80	E	not included	
SYS110 / H 110 cm / black stem / brass details / opaline glass / grey-transparent cable 210 cm	_	LED 12Vdc	(IP65 lampholder)*	1x0,8vv	67	2700	80		available on request	-
SYS140 / H 140 cm / black stem / brass details / opaline glass / grey-transparent cable 180 cm										



Syphasfera / standing lamp / driver and accessories not incl. (see pages 110-115)	voltage	source	type	watt	lumen	K	CRI	en. class	driver/transformer	dimming
SYF60 / H 60 cm / black stem / brass details / transparent glass / grey-transparent cable 255 cm										
SYF60I / H 60 cm / black stem / brass details / irreg. transp. glass / grey-transparent cable 255 cm										
SYF75 / H 75 cm / black stem / brass details / transparent glass / grey-transparent cable 240 cm										
SYF75I / H 75 cm / black stem / brass details / irreg. transp. glass / grey-transparent cable 240 cm		low voltage	G4 bulb	1x0.8W	69	2700	80		not included	
SYF105 / H 105 cm / black stem / brass details / transparent glass / grey-transparent cable 210 cm	_	LED 12Vdc	(IP65 lampholder)*	1XU,0VV	09	2700	80	G	available on request	_
SYF105I / H 105 cm / black stem / brass details / irreg. transp. glass / grey-transparent cable 210 cm										
SYF135 / H 135 cm / black stem / brass details / transparent glass / grey-transparent cable 180 cm										
SYF135I / H 135 cm / black stem / brass details / irreg. transp. glass / grey-transparent cable 180 cm										



Syphaduepassi / standing lamp / driver and accessories not incl. (see pages 110-115)	voltage	source	type	watt	lumen	K	CRI	en. class	driver/transformer	dimming
SYD45 / H 45 cm / brass stem and details / grey-transparent cable 225 cm		low voltage	G4 bulb	1~0.9\//	67	2700	90	_	not included	
SYD75 / H 75 cm / brass stem and details / grey-transparent cable 195 cm		LED 12Vdc	(IP65 lampholder)*	140,000	0/	2700	30		available on request	-



Fil de Fer (outdoor)

[Finishes] // Rough iron (untreated metal) is chosen by the designer specifically because of its uniqueness and its natural ageing property. The appearance of any uneven rust patches does not constitute a defect, since it is a typical sign of the ageing process, which might be considerably accelerated in conditions of high humidity or direct exposure to outdoor weathering.

[Cables] // (s) suspension cable. / (el) electrical cable.

[Note] // The **lumen** value refers to the rated lumen output of the light source; for the lamp's output please refer to our bim files (see website). / (*) The drivers for the dimmable version of our outdoor products are larger than their not-dimmable standards. They are available on request with custom sized bases and boxes (see our website for further references). / (**) IP specifics: lampholder IP65 (not protected against immersion); wires and connectors IP68; drivers IP67; IP average rate of the lamp 65.

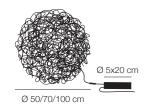
p. 363



Fil de Fer / outdoor pendant lamp	voltage	source	type	watt	lumen	K	CRI	en. class	driver/transformer	dimmer
F5SIPL / Ø 50 cm / aluminium / steel cables(s) / metal braided cable(e) / chrome base				8x0,8W 6,4W	552					
F7SIPL / Ø 70 cm / aluminium / steel cables ^(s) / metal braided cable ^(e) / chrome base	110V or 230V	low voltage LED 12Vdc	G4 bulbs (IP65 lampholder)**	16x0,8W 12,8W	1104	2700	80	G	constant voltage driver IP67	NO
F10SIPL / Ø 100 cm / aluminium / steel cables(s) / metal braided cable(e) / chrome base				20x0,8W 16W	1380					

weight: Ø 50 8,5 kg / Ø 70 13 kg / Ø 100 18 kg

p. 364



Fil de Fer / outdoor floor lamp	voltage	source	type	watt	lumen	К	CRI	en. class	driver/transformer	dimmer
F5IPL / Ø 50 cm / aluminium / metal braided cable / black box and plug cable	0001/			8x0,8W 6,4W	552					
F7IPL / Ø 70 cm / aluminium / metal braided cable / black box and plug cable	230V (110V available on	low voltage LED 12Vdc	G4 bulbs (IP65 lampholder)**	16x0,8W 12,8W	1104	2700	80	G	constant voltage driver IP67	NO
F10IPL / Ø 100 cm / aluminium / metal braided cable / black box and plug cable	request)			20x0,8W 16W	1380					

cable 12V 350 cm / cable 230V 200 cm (with EU or CH plug / UK plug with 300 cm extra)

p. 369



Uomo della Luce XXL / outdoor standing lamp	voltage	source	type	watt	lumen	К	CRI	en. class	driver/transformer	dimmer
UIPL / rough iron structure / aluminium sphere / black cable, box and plug cable	230V (110V av. on request)	low voltage LED 12Vdc	G4 bulbs (IP65 lampholder)**	20x0,8W 16W	1380	2700	80	G	constant voltage driver IP67	NO

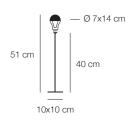
cable 12V 350 cm cable 230V (EU or CH or UK) 200 cm



Limited edition

[Finishes] // Untreated brass (an alloy of copper and zinc) is a very elegant finish, yellow-gold in colour, with an excellent corrosion resistance. It may oxidise, therefore regular cleaning helps preserving its original appearance and slow down the ageing process, which might be anyway accelerated by the weather, frequent handling or conditions of high humidity.

[Note] // The lumen value refers to the rated lumen output of the light source; for the lamp's output please refer to our bim files (see website).



Trenta / battery table lamp	voltage	source	type	watt	lumen	K	CRI	en. class	driver/transformer	dimmer
TRENTA / glass bulb / brass-coated cover	Li-iON 3,7V 1180 mA/h	constant voltage	LED board	1x1W	100	2700	80	A+	input 110/240V output 5V@1,2 A (EU or UK plug only)	NO on/off switch included





LEDERAM: COLOUR COMBINATIONS AND DETAILS

Lederam Manta S1 / S2 / CWS1 / C150 / C180		shade			discs		
Lederam Manta S1 / S2 / CWS1 / C150 / C180	code	external	internal	rods	discs	base	
	3	black	gold	black	gold	black	
external shade	4	black	copper	black	copper	black	
	5	white	white	gold	white	white	
rod	6	white	gold	satin	white	white	
internal shade	8	white	white	satin	white	white	
disc	10*	white	white	white	white	white	
					I		

* Finish not available for model Lederam Manta S2)
---------------------------------------------------	---

Lederam C2 / W2	code	discs	rods	base
base	2	black	satin	black
rod	3	gold	black	black
	4	copper	black	black
	5	white	gold	white
disc	6	white	satin	white

Lederam W	code	disc 1		dis	base	
Lederam w	code	external	internal	internal	external	base
disc 2	1	black	copper	copper	black	black
	2	black	gold	gold	black	black
base disc 1	3	gold	gold	gold	white	white
	4	copper	copper	copper	white	white
	5	white	gold	gold	white	white
	6	white	copper	copper	white	white





Ladama M4		disc		1-1-4		
Lederam W1	code	external	internal	joint	base	
\	1	black	black	nickel	black	
7 disc	3	gold	black	nickel	black	
base	4	copper	black	nickel	black	
	6	white	white	nickel	white	

		di	isc	
Lederam WF	code	external	external	base
	1	black	black	black
base	3	gold	white	white
disc	4	copper	white	white
	6	white	white	white

Lederam F1 / F2 / F3	code	discs	rods	base	cable	dimmer
disc	2	black	satin	black	black	black
	3	gold	black	black	black	black
	4	copper	black	black	black	black
rod	5	white	gold	white	white	white
base	6	white	satin	white	white	white
cable K						

Lederam F0		code	discs	rods	base	cable	dimmer
	,	2	black	satin	black	black	black
disc		3	gold	black	black	black	black
dio	rod	4	copper	black	black	black	black
base r		6	white	satin	white	black	black
cable		12	brass	black	black	black	black
dimmer							

Lederam T1	code	discs	rods	base	cable	dimmer
	2	black	satin	black	black	black
disc	3	gold	black	black	black	black
cable	4	copper	black	black	black	black
dimmer base	5	white	gold	white	blue	black
	6	white	satin	white	blue	black

MAINS VOLTAGE LED

The LED boards and COB LED we supply in the Lederam (exception made for Lederam F0 and T1) and Medousê collection can be connected directly to the mains voltage because they do not require any driver (other than the one already mounted on the module). Compared to traditional light sources, mains voltage LED boards are more sensitive to any interference in the electricity mains, including voltage fluctuation and harmonic distortion, because they have a faster response to changes in voltage.

This means that consequently to this variations occasional flickering or functioning anomaly may occur, but since not depending on the product, they cannot be considered a flaw or defect.

Further than by problems on the line voltage, fluctuations and harmonics may be produced by variable power loads, as those caused by many types of motors and electronic devices. In case of anomalies we suggest to check the electrical system to apply protective modules reducing overvoltage at the connection terminals of electronic components. By means of this modules / filters, any residual voltage is then reduced to an appropriate protective level in relation to the discharge current.

Dimming

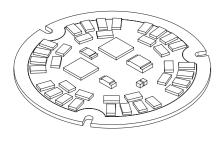
Mains voltage LED boards and COB LED are dimmable using IGBT (trailing edge) dimmers designed specifically for LED sources. Their dimming is extremely delicate: incompatible dimmers may cause irreparable damage to the LED.

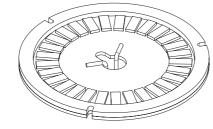
Some dimmers on the market have a NO button (Normally Open button) or they are specific connector socket-mounted or recessed. They are generally inserted into junction boxes; their limited thickness facilitates the installer's task and makes the dimmer fit for installation even in shallow boxes.

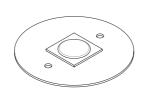
Dimmers with an integrated radio dimmer for both manual (NO button) and wireless control are also available.

It is important to note that during adjustment (for instance with a cord dimmer) the dimming appears less precise, with some flickering. Furthermore some types of dimmer, even if they have been recommended by the manufacturers themselves, have visible flickering (almost essentially down to a minimum) depending on the mains and on the type of interference present. The problem can be solved by increasing the minimum value setting of the potentiometer on the dimmer.

LED boards LED boards (Medousê) COB LED



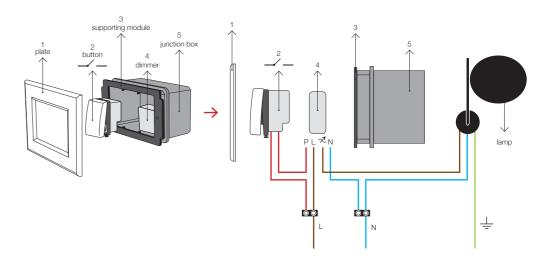




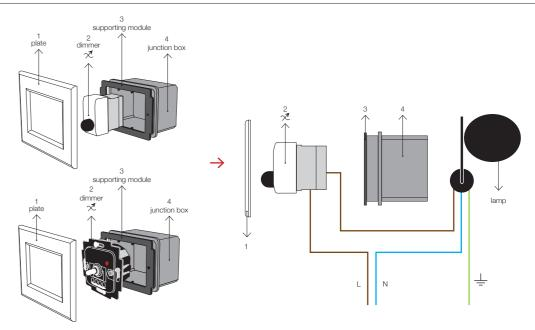
15W 25W 17W 25W 10W 15W



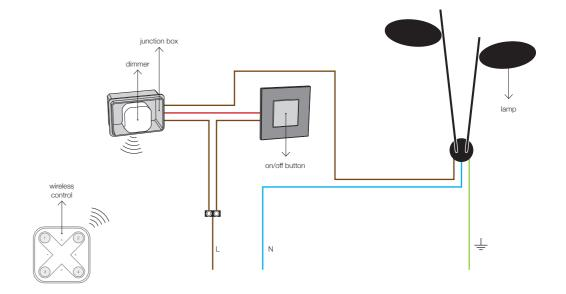
NO (Normally Open) Button




Socket-mounted or recessed



Wireless







CHANDELIER

GOLD MOON	JACKIE O	POSTKRISI	SWEET LIGHT	PAR 18
Gold Moon Chandelier is supplied with single pendants with black wires, irregular black/ gold shade Ø 20 cm ca. and copper curl directing the beam of light upwards to the shade. Each shade is handmade, therefore the dimensions can slightly change from pendant to pendant. On request it is available also with Spot Light pendants, suggested to add some direct light downwards to the composition.	Jackie O Chandelier is supplied with single pendant with blue cable and nickel curl with lens, to define the beam of light of each pendant.	PostKrisi Chandelier is supplied with natural fibreglass spheres with a diameter of 14 or 20 cm. On request it is also available with spheres in different colours or lined with gold/silver/copper coloured leaf.	Sweet Light Chandelier is supplied with aluminium spheres with a diameter of 10 cm. On request it is also available with brass or silver coloured spheres.	Par 18 Chandelier is supplied with single pendants with black wires, irregular glass spheres dia. 10 cm with black/brass supports.

Bases

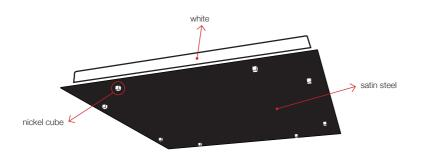
The Chandeliers are supplied with satin steel bases in different dimensions.



The bases of the Chandeliers are modular and very easy to install.

The satin finish steel plates are anchored to the white painted metal frame by means of suspension chains that facilitate both installation and maintenance.

They are then secured in place with square head screws; the nickel cube that covers the screw remains exposed (see drawing). The steel plate is available on request white painted.





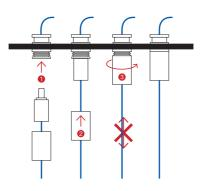
GOLD MOON	JACKIE O	POSTKRISI	SWEET LIGHT	PAR 18
			211 == 1 =13	

Standard Jack Mounting (NOT ADJUSTABLE HEIGHT)

Each pendant is mounted onto the base by means of a connection jack that fits in and locks in place in a simple motion. The base can therefore be shipped separately from the pendants, facilitating both the shipping and installation itself.

STANDARD

The standard maximum height of the codified Jackie O/Gold Moon Chandeliers is 120/300 cm (obtained from H of base 5 cm + max pendant height of 115/295 cm).



ON REQUEST

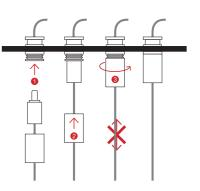
By choosing the maximum cable length (up to max 300 cm – dimensions rounded up to the nearest 5 cm) and downsizing while retaining the proportions of the standard codes, a custom made composition can be produced.

Any further customisation entails a bespoke design requiring a quotation (customized production).

NB Each capillary is manually bent. A tolerance of about 1 to 2 cm on the given cables lengths must be considered as acceptable

STANDARD

The standard maximum heights of the codified PostKrisi/Sweet Light/Par 18 Chandeliers are 180/300/400 cm (obtained from H of base 5 cm + max pendant height of 175/295/395 cm).



ON REQUEST

By choosing the maximum cable length (up to max 300 cm – dimensions rounded up to the nearest 5 cm) and downsizing while retaining the proportions of the standard codes, a custom made composition can be produced.

Any further customisation entails a bespoke design requiring a quotation (customized production).

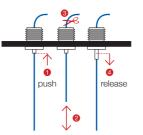
On Request (ADJUSTABLE HEIGHT)

TENSIONER

The version with a tensioner is available in those cases where the length of the cable requires adjustment during installation.

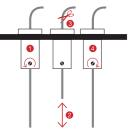
The tensioner is supplied disassembled.

Once you have placed the cable at the desired height, it must be cut and reconnected to the inside of the base (this operation helps preventing voltage drops and tangled cables inside the base).



CABLE FASTENER

The version with cable fastener is available in those cases where the length of the cable requires adjustment during installation. The cable fastener is supplied disassembled. Once you have placed the cable at the desired height, it must be cut and reconnected to the inside of the base (this operation helps preventing voltage drops and tangled cables inside the base).

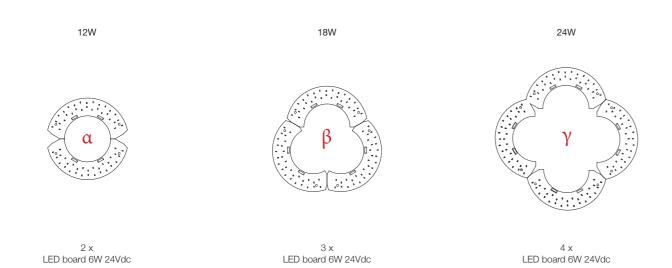


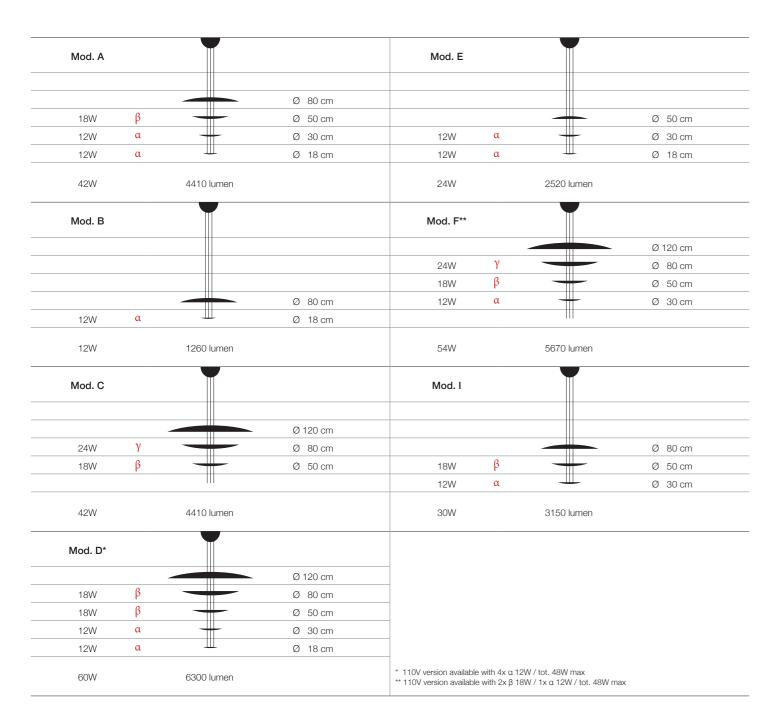
Custom

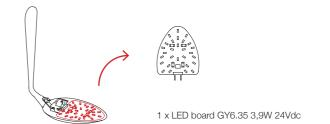
On request we can supply customized designs with different base dimensions, a different number of pendants or with a tensioner instead of a jack connection.

MACCHINA DELLA LUCE LED BOARDS









4v 0.0W / 400 hvzza			Stchu-Moon 05	
1x 3,9W / 420 lumen		C	Stchu-Moon 01	Ø 40 cm
			Stchu-Moon 01	Ø 60 cm
2x 3,9W / 840 lumen			Stchu-Moon 09	
			Stchu-Moon 02	Ø 40/60 cm
4x 3,9W / 1680 lumen			Stchu-Moon 02	Ø 80/100 cm
6x 3,9W / 2520 lumen	3x		Stchu-Moon 02 Chandelier	



OUTDOOR: GEL BOX SYSTEM

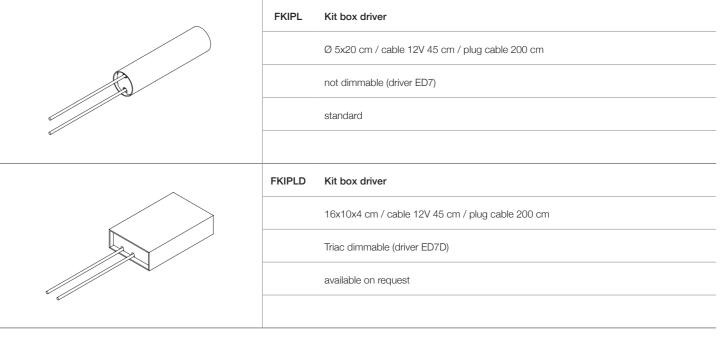


OUTDOOR: QUICK CONNECTORS SYSTEM

	MB1	Mini gel box IP68
		5,3x3,9x2,4 cm
		(max 2 connections - connectors included)
	MB2	Mini gel box IP68
		5,2x5,3x2,9 cm
		(max 6 connections - connectors included)
	KP1	Extension cord kit
		5 mt
		with mini gel box IP68 for single connection
		(max 1 lamp)
	ED6	Driver 10W 12Vdc 220-240V IP67
Υ		7x3,7x2,3 cm / cables 45 cm ca.
		not dimmable
ζ		(max 9 lamps)
	ED7	Driver 30W 12Vdc 220-240V IP67
Υ		11x3,7x2,3 cm / cable 12V 45 cm ca. / plug cable 200 cm
		not dimmable
		(max 28 lamps)
_		
	ED7D	Driver 30W 12Vdc 220-240V IP67
Y		8x8x3 cm / cables 12V 45 cm ca. / plug cable 200 cm
		Triac dimmable
		(min. 12 max 28 lamps)

	ED6CR	Driver 10W 12Vdc 220-240V IP67
230V 230V		230V and 12V connectors included
		3,7x2,3x7 cm - cables 45 cm ca.
OUT 12V		not dimmable
•		(max 9 lamps)
•	CRM	Quick IP68 multiple connector / 1 IN & 5 OUT 12V
		(max 5 connections)
*40		
	CRS	Quick IP68 IN single connector
		(max 1 connections)
<u> </u>		
	KP2	Extension cord kit with quick IP68 connectors CRS
		5 mt
- 00		(max 1 lamp)
OUT IN		
	1	

OUTDOOR: FIL DE FER





OUTDOOR ACCESSORIES

	MSMP	Supporting modular plate
A		for More (MR70/MR100/MR130)
		32x32x32 cm
		(max 3 lamps)
	MPT	Peg
		for More (MR70/MR100/MR130)
		25 cm
	MSM	Supporting plate
		for Medousê F
		31x31 cm ca.
	MDCV	Plug cable 230V standard EU (CH or UK available on request)
		for Medousê F

350 cm

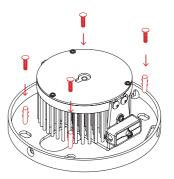


MEDOUSÊ INSTALLATION SUGGESTIONS

WARNING

For stability reasons the lamp must be fastened to a solid surface such as a well or basement; in alternative it can be mounted on the modular supporting plate (code MSM) available on request. Before installing the lamp, please check the levelling of the soil and make sure that it can support the weight of the fitting.

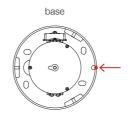
(Medousê weight Ø 30 cm 15 kg / Ø 50 cm 31 kg)

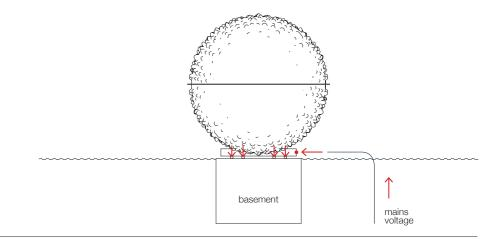


lamp base with holes for the fastening (plugs not included)

Example 1

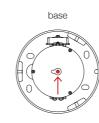
with basement and supply cable from the side

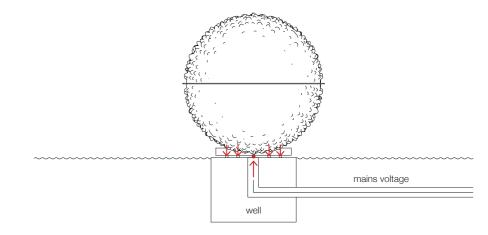




Example 2

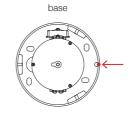
with well and supply cable from underneath

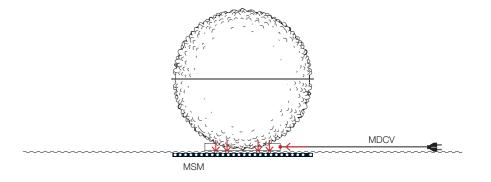




Example 3

with supporting plate 1x code MSM with plug cable 230V 1x code MDCV



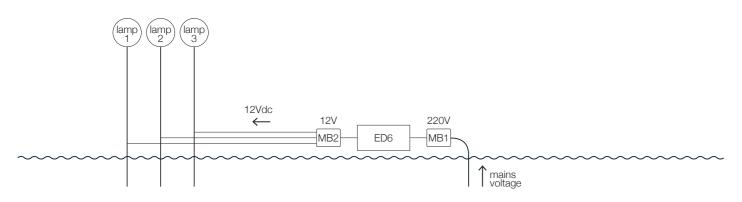




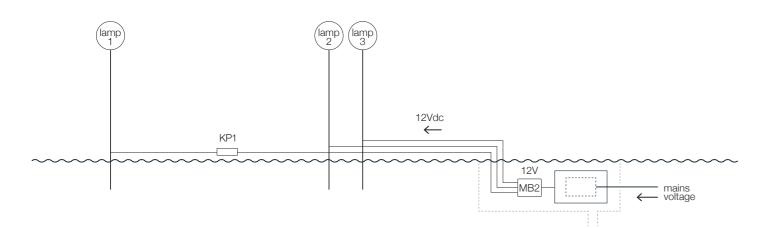


$In stallation \ suggestions \ for \ Outdoor \ / \ {\tt GEL \ BOX} \ system$

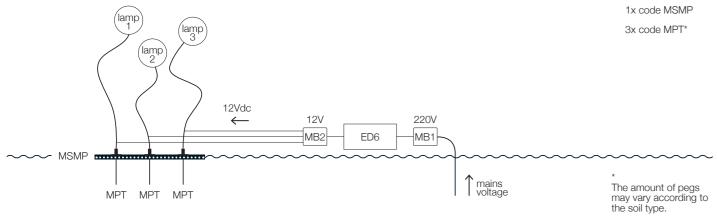
1	Connection type	For models	Power supply	Access. applied
	GEL BOX system (without well)	Syphasera/Syphasfera/Syphaduepassi/More	code ED6	1x code ED6
				1x code MB1
				1x code MB2



2	Connection type	For models	Power supply	Access. applied
	GEL BOX system (with well)	Syphasera/Syphasfera/Syphaduepassi/More	provided by client	1x code MB2
				1x code KP1

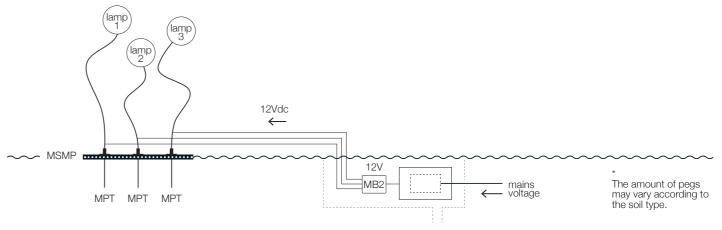


Connection type	For models	Power supply	Access. applied
GEL BOX system (without well)	More (MR70/MR100/MR130)	code ED6	1x code ED6
			1x code MB1
			1x code MB2
lamp			1x code MSMP
(lamp)			3x code MPT*
	GEL BOX system (without well)	GEL BOX system (without well) More (MR70/MR100/MR130)	GEL BOX system (without well) More (MR70/MR100/MR130) code ED6

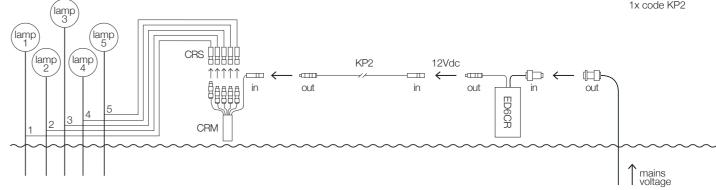


Installation suggestions for Outdoor / GEL BOX system and QUICK CONNECTORS system

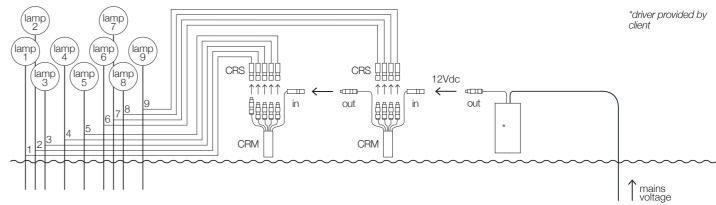
4	Connection type	For models	Power supply	Access. applied
	GEL BOX system (with well)	More (MR70/MR100/MR130)	provided by client	1x code MB2
				1x code MSPT
				3x code MPT



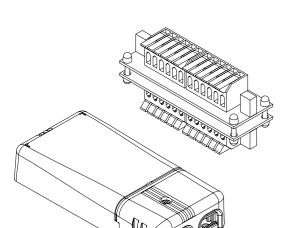
5	Connection type	For models	Power supply	Access. applied
	QUICK CONNECTORS system	Syphasera/Syphasfera/Syphaduepassi/More	code ED6CR	1x code ED6CR
				1x code CRM
				5x code CRS
				1y code KP2



6	Connection type	For models	Power supply	Access. applied
	QUICK CONNECTORS system	Syphasera/Syphasfera/Syphaduepassi/More		2x code CRM
				9x code CRS
_				







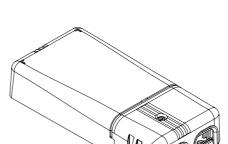
By means of the PSU kit, multiple LED lamps can be controlled simultaneously through a connection board connected to a driver.

The basic board can connect up to 12 lamps; we can combine 2 boards to connect up to 24 lamps.

It is advisable to install the kit in a technical compartment at a maximum distance of about 5 meters from the point of installation of the jacks or tensioners, in order to avoid voltage drops.

The technical compartment must be located in an easily accessible place and large enough to accommodate both the wired multiple connection board and the power supply.

	PSU KITS	
K9WS12	20W driver kit 230V (with ED9)	
	lamps quantity: min 3 / max 12 x1,1W or min 2 / max 10 x1,7W	
	Triac dimmable	
	driver dimensions 11x5,2x2,2 cm	
K10WS12	20W driver kit 110-240V (with ED10)	
	lamps quantity @230V: min 2 / max 12 x1,1W or min 2 / max 10 x1,7W lamps quantity @110V: min 2 / max 12 x1,1W or min 2 / max 10 x1,7W	
	110V or PUSH dimmable	
	driver dimensions 11x5,2x2,2 cm	
K11WS12	20W driver kit 110-240V (with ED11)	
	lamps quantity @230V: min 2 / max 12 x1,1W or min 2 / max 8 x1,7W lamps quantity @110V: min 2 / max 12 x1,1W or min 2 / max 8 x1,7W	
	DALI dimmable	
	driver dimensions 11x5,2x2,2 cm	
K12WS24	30W driver kit 230V (with ED12)	
	lamps quantity: min 13 / max 24 x1,1W or min 13 / max 16 x1,7W	
	Triac dimmable	
	driver dimensions 18x6x3,5 cm	
K13WS24	36W driver kit 110-240V (with ED13)	
	lamps quantity @230V: min 13 / max 24 x1,1W or min 13 / max 18 x1,7W lamps quantity @110V: min 13 / max 24 x1,1W or min 13 / max 16 x1,7W	
	DALI or PUSH dimmable	
	driver dimensions 16,5x4,1x3,5 cm	



By means of the driver, multiple LED lamps can be controlled simultaneously. In the event of a failure of even a single lamp, the other lamps continue working properly.

It is advisable to install the driver in a technical compartment accessible for inspection at a maximum distance of about 5 meters from the point of installation of the lamps, in order to avoid voltage drops.

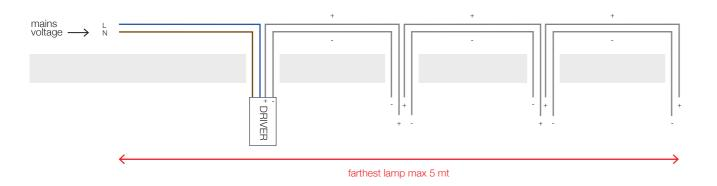
The technical compartment must be located in an easily accessible place and large enough to accommodate the power supply.

	DRIVERS @24Vdc	
ED9	rated voltage 230V	
	rated output 20W lamps quantity: min 3 / max 13 x1,1W or min 2 / max 10 x1,7W	
	Triac dimmable	
	dimensions 11x5,2x2,2 cm	
ED11	rated voltage 110-240V	
	rated output 15W @110V // lamps quantity: min 2 / max 12 x1,1W or min 2 / max 8 x1,7W rated output 16W @240V // lamps quantity: min 2 / max 12 x1,1W or min 2 / max 8 x1,7W	
	DALI dimmable	
	dimensions 11x5,2x2,2 cm	
ED14	rated voltage 110-240V	
	rated output 4W lamps quantity: min 1 / max 3 x1,1W or min 1 / max 2 x1,7W	
	not dimmable	
	dimensions 4x2,7x2,1 cm	



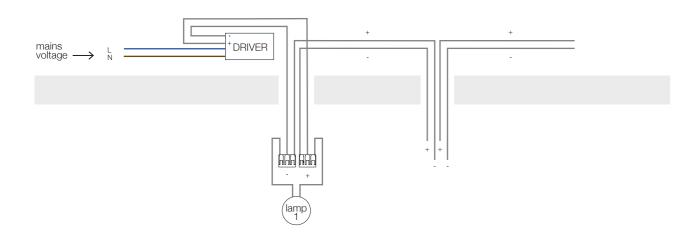
INSTRUCTIONS FOR THE CONNECTION OF MULTIPLE LAMPS RECESSED FOR PLASTERBOARD WALL/CEILING PEPITA 65 / PEPITA 102

.

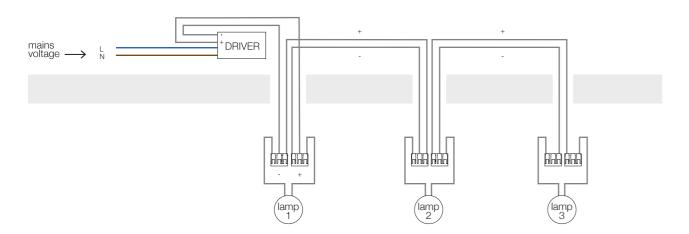


it is recommended to respect the polarity

2.



3.



the cable between the lamps is not supplied, it is recommended to use one with a minimum section of conductors of 1 mmq

13

DIMMING WIRING DIAGRAMS

Diagram 1 - IGBT - TRIAC

1 wire for power supply
 wire for dimming

WARNING: Our LEDs can be dimmed by using compatible dimmers tested specifically to dim very low loads. We suggest checking the minimum load of the dimmer before installation.

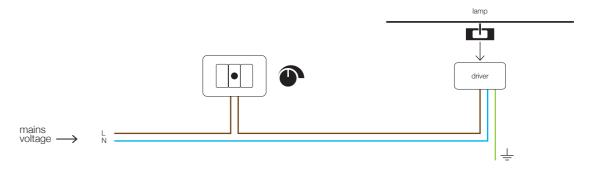


Diagram 2 - PUSH

2 wires for power supply 2 wires for dimming

WARNING: you need two extra wires, marked in red, in order to dim.

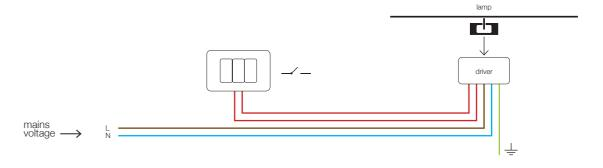
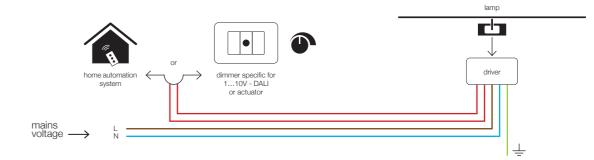


Diagram 3 - 1...10V - DALI

2 wires for power supply 2 wires for dimming WARNING: you need two extra wires, marked in red, in order to dim.



Catellani & Smith

Offices

via Cimitero 1/A I-24020 Villa di Serio, BG T. +39 035 656088 info@catellanismith.com

Showrooms

Bergamo Via Borfuro, 1 Bergamo T. +39 035 210193 show-room@catellanismith.com

London Ltd. 7-15 Rosebery Ave Clerkenwell London EC1R 4SP, U.K.

